


EnglishConnect 2

ARBEJDSHÆFTE



EnglishConnect 2 ARBEJDSHÆFTE

Historierne og navnene anvendt i dette hæfte, bortset fra side 9, 13, 17, 21, 25, 36, 49, 53, 57, 69, 73, 85, 96, 97, 101, 103 er eksempler eller er fiktive, og de anvendte billeder er rent illustrative.

Udgivet af Jesu Kristi Kirke af Sidste Dages Hellige Salt Lake City, Utah

© 2021, 2022 by Intellectual Reserve, Inc. All rights reserved.

Version: 1/20
Oversættelse af *EnglishConnect 2 Workbook*Danish
PD60010247 110
Printed in the United States of America

CONTENTS

- 1 INTRODUCTION
- 4 LESSON 1: THE ENGLISH ALPHABET
- 6 LESSON 2: INTRODUCTIONS
- 10 LESSON 3: INTERESTS
- 14 LESSON 4: FAMILY AND FRIENDS
- 18 LESSON 5: FAMILY AND FRIENDS
- 22 LESSON 6: FEELINGS AND EMOTIONS
- 26 LESSON 7: NEEDS
- 30 LESSON 8: AT HOME
- 34 LESSON 9: AT HOME
- 38 LESSON 10: DAILY ROUTINES
- 42 LESSON 11: DAILY AND WEEKLY ROUTINES
- 46 LESSON 12: PAST EXPERIENCES

- 50 LESSON 13: PAST EXPERIENCES
- 54 LESSON 14: SHOPPING FOR FOOD
- 58 LESSON 15: MONEY AND SHOPPING
- 62 LESSON 16: IN THE COMMUNITY
- 66 LESSON 17: IN THE COMMUNITY
- 70 LESSON 18: HOLIDAYS
- 74 LESSON 19: GOING ON VACATION
- 78 LESSON 20: HEALTH AND SICKNESS
- 82 LESSON 21: HEALTH AND SICKNESS
- 86 LESSON 22: SPECIAL OCCASIONS
- 90 LESSON 23: SPECIAL OCCASIONS
- 94 LESSON 24: GOALS AND DREAMS
- 98 LESSON 25: REVIEW
- 104 VOCABULARY
- 113 ANSWER KEY

INDLEDNING

Arbejdshæftet til EnglishConnect er udformet til at blive anvendt som en hjælpekilde til elevhæftet til English-Connect. Formålet med dette arbejdshæfte er at hjælpe dig med at udvikle dine engelskfærdigheder og øge din tro gennem aktiviteter og beretninger. Det vil også hjælpe dig til at øve dig i ordforråd og struktur til hver af EnglishConnect-lektionerne inden for alle fire færdigheder: At lytte, tale, læse og skrive. Hver lektion i arbejdshæftet er delt op i følgende afsnit nedenfor.

CONVERSATION(S) (SAMTALE)

Hver lektion begynder med en eller flere samtaler. Formålet er at introducere ordforråd, emne og struktur for lektionen og at fremme lytte- og læseforståelse. Hvert »Conversation«-afsnit følger samme mønster:

- 1. **Lyt.** Lyt til hele samtalen.
- 2. **Lyt og gentag.** Lyt til samtalen linje for linje, og gentag det, du hører, og sig det højt.
- 3. Skriv det manglende ord. Skriv de ord, der mangler i samtalen. Vælg mellem ordene i kassen.
- 4. **Læs højt.** Læs samtalen højt for at øve dig på at tale.
- 5. **Besvar spørgsmålene** (ikke med i hver lektion). Denne del tjekker din forståelse af samtalen.

ACTIVITIES 2-8 (AKTIVITET 2-8)

Antallet af aktiviteter varierer fra lektion til lektion. Disse aktiviteter omfatter grammatikoversigter; læse-, skrive-, lytte- og taleaktiviteter; og historier. Følg instruktionerne til hver del af en aktivitet. Henvis ved lytteaktiviteterne til det tilsvarende aktivitetsnummer og -bogstav i lydoptagelsen, f.eks. »activity 2B«. Husk ved taleaktiviteter at sige det højt. Du kan tjekke dine svar i »Answer Key« bagerst i denne bog.

PRACTICE PARTNER INSTRUCTIONS (INSTRUKTIONER TIL ØVELSESMAKKER)

Dette afsnit er beregnet til at hjælpe dig til at øve dig i at tale engelsk ved at bruge det, du har lært i lektionen. Gennemgå »Vocabulary« bagerst i denne bog og udfør aktiviteterne i dette afsnit sammen med en makker. Sig så meget, du kan, til hver aktivitet. Brug denne tid til virkelig at arbejde på at tale engelsk.

EXPANSION ACTIVITIES (UDVIDELSESAKTIVITETER)

Disse historier og aktiviteter er udformet for at øge dine evner til at læse, lytte, tale og skrive på engelsk og til at øge din tro på Jesus Kristus. Hvert afsnit »Expansion Activities« er bygget op omkring en inspirerende historie. For dette afsnit gøres følgende:

- 1. **Lær ordforrådet.** Lær betydningen af ord og udtryk i dette afsnit, før du læser historien. Det vil hjælpe dig til at forberede dig på at læse historien og hjælpe dig til at forstå nøgleord og vendinger i historien.
- 2. **Lyt.** Lyt til hver del af historien. Du kan gøre det så mange gange, du har brug for det.
- 3. **Læs højt.** Læs historien højt for at øve dig i at læse og udtale og for at hjælpe dig til at forstå historien. Du kan eventuelt lytte til historien igen og læse med.
- 4. **Lær ordforrådet.** Dette ordforråd er for at hjælpe dig til at forstå de skriftsteder og citater, der hører til historien. Lær betydningen af ord og udtryk fra ordforrådet, før du studerer skriftstederne og citaterne.
- 5. **Læs højt.** For at øve dig i at læse og udtale skal du sørge for at læse skriftstederne og citaterne højt flere gange.

- 6. **Overvej.** Disse spørgsmål er udformet til at hjælpe dig til at tænke over det princip, der undervises om i historien. Giv dig tid til at overveje dem. Skriv eventuelt dit svar på spørgsmålet eller spørgsmålene ned.
- 7. **Skriv.** I dette afsnit skal du udføre en skriveaktivitet, der er udformet for at hjælpe dig til at anvende historiens princip.
- 8. **Tal.** I dette afsnit skal du udføre en taleaktivitet, der er beregnet til at hjælpe dig til at sige mere om den historie, du har læst, og det princip, du har lært. Sådanne aktiviteter omfatter at genfortælle historien, fortælle en relevant personlig oplevelse eller dele indsigt og relaterede mål med andre.

VEJLEDNING TIL INSTRUKTIONERNE I DETTE ARBEJDSHÆFTE

Følgende tabel viser instruktionerne, der almindeligvis anvendes i dette arbejdshæfte. Ikonerne angiver de færdigheder, der skal bruges i aktiviteterne. Se instruktionerne i oversættelsen, hvis du ikke forstår dem på engelsk.

| FÆRDIGHED | INSTRUKTIONER | OVERSÆTTELSE |
|-----------------|---|---|
| USTENING LYTTE | Listen. Listen and repeat. Listen to the question/example. Listen and read. Listen, and then answer the question. You may listen more than once. *The audio for this book can be accessed at englishconnect.org/audio | Lyt. Lyt og gentag. Lyt til spørgsmålet/eksemplet. Lyt og læs. Lyt, og besvar derpå spørgsmålet. Du kan lytte til det mere end én gang. *Lydoptagelserne til denne bog findes på englishconnect.org/audio |
| SPEAKING TAL | Repeat. Answer aloud. Introduce Retell the story. Tell the story/scripture to Practice saying the questions aloud. Say Practice saying | Gentag det. Sig svaret højt. Introducer Genfortæl historien. Fortæl historien/sig skriftstedet til Øv dig i at sige spørgsmålene højt. Sig Øv dig i at sige |

At lære et nyt sprog er en proces, der kræver tid, tålmodighed og vedholdenhed. Gud kan hjælpe dig med at nå dit mål. Bed om hjælp. Færdiggør flittigt aktiviteterne i dette arbejdshæfte. Anvend det, du lærer. Når du handler i tro for at søge Guds hjælp og gøre dit bedste, vil din evne til at tale, lytte, læse og skrive på engelsk blive bedre.

Vi ønsker dig alt det bedste på din engelsk-læringsrejse!

LESSON 1: THE ENGLISH ALPHABET

ACTIVITY 1: ALPHABET REVIEW








A. Study the chart. Listen and repeat.

Y y = yellow

| The English Alphabet | |
|---------------------------|---|
| abcdefghijklmnopqrstuvwxy | Z |

: |

vowels: a, e, i, o, u



Zz = zebra

ACTIVITY 2: VOWELS









A. Study the chart. Read about vowels.

In English, vowels usually make two sounds:

- a **short** sound This is the most common.
- a **long** sound This is when the vowel says it's own name.

| Vowel | Short | Long |
|-------|-------|---------|
| а | apple | age |
| е | egg | eat |
| i | itch | ice |
| 0 | olive | open |
| U | under | uniform |

B. Listen and repeat.

SHORT



а

apple



egg



itch



0

olive



u

under

LONG



age



eat



ice



open



uniform

C. Listen. Write the word in the correct box. Say the word aloud.

- 1. apple ape ate and at April
- 2. eat end ear eel egg exit
- 3. it ice ivy in itch I'm
- 4. off over olive on open old
- 5. unit
 up
 under
 United States
 uncle
 uniform

| Short a | Long a |
|---------|--------|
| | |
| | |
| | |

| Short e | Long e |
|---------|--------|
| | |
| | |
| | |

| Short i | Long i |
|---------|--------|
| | |
| | |
| | |

| Short o | Long o |
|---------|--------|
| | |
| | |
| | |

| Short u | Long u |
|---------|--------|
| | |
| | |
| | |

ACTIVITY 3: SPELLING



D. Listen to the names. Write what you hear.







A. Listen. B. Listen and repeat. C. Read aloud.

1. Hello. What is your name?

- 2. Regina.
- 3. Could you spell that, please?
- 4. R-e-g-i-n-a.
- 5. Could you repeat that, please?
- 6. R-e-g-i-n-a.
- 7. Thank you!



| 1. | |
|----|--|
| 2 | |

3

4.

5. _____

6. _____

LESSON 2: INTRODUCTIONS

CONVERSATION: WHAT DO YOU LIKE TO DO?







A. Listen. B. Listen and repeat. C. Write the missing word. D. Read aloud.

1. Hi! I'm Susan. ______ your name?

2. I'm Romy. _____ are you from, Susan?

3. I'm Canada.

4. What _____ you?

5. I'm from Germany, and _____ is my friend Ashlev.

6. _____ from the United States.

7. She _____ to travel, and so do I.

8. What do you _____ to do?

What's about this likes like Where She's from



ACTIVITY 2: CONTRACTIONS







A. Read the chart. B. Listen to the examples, and repeat.

1. What is . . . What's

2. l am . . . l'm

3. lt is . . . lt's

4. do not . . . don't

5. does not . . . doesn't

6. I **don't** like to cook.

7. He **doesn't** like to cook.

ACTIVITY 3: LIKE/DON'T LIKE





A. Choose the correct word or words. Then listen.



- 1. I _____ to play soccer.
 - a. don't like
 - b. doesn't like
 - c. like
 - d. likes



- 4. I _____ to sew.
 - a. don't like
 - b. doesn't like
 - c. like
 - d. likes



- 2. She ____ to play the violin.
 - a. don't like
 - b. doesn't like
 - c. like
 - d. likes

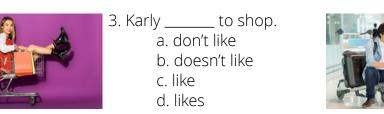


- 5. They _____ to cook.
 - a. don't like
 - b. doesn't like
 - c. like
 - d. likes





- 6. Danny _____ to travel.
 - a. don't like
 - b. doesn't like
 - c. like
 - d. likes



B. Listen to the audio for 1–4. Match the audio to the picture. Write the number.









ACTIVITY 4: ASKING AND ANSWERING QUESTIONS—WHAT?

)9





A. Study the chart.

| | Asking Qu | estions—What | |
|------|-----------------|------------------------|-------------|
| What | do don't | l you they we | like to do? |
| | does doesn't | he/she/it | |

- B. Listen and repeat.
- 1. What do you like to do? *I like to cook.*
- 2. What does he like to do? *He likes to travel.*
- 3. What don't they like to do? *They don't like to cook.*
- 4. What doesn't she like to do? *She doesn't like to shop.*
- C. Listen, and then answer the questions. Listen to the answers.









ACTIVITY 5: SO DO I











A. Listen. B. Listen and repeat. C. Write the missing word. D. Read aloud.

So likes don't like What 1. Veronica _____ to bake.

2. _____ about you, Pam?

3. No, Jim. I ______to bake, but I like to play soccer.

4. _____ do I.

- E. Answer the questions.
- 1. Veronica likes to _____

a.



b.



2. Jim likes to _____

a.



b.



3. Pam doesn't like to _____

a.



b.



ACTIVITY 6: DESCRIBING PEOPLE







A. Read, and then write the answer to the question. Use a complete sentence.



 This is Hannah. She is from Germany. She likes to cook. What doesn't she like to do?



2. This is Min Ho. He's from Korea. He doesn't like to play soccer. What does he like to do?



3. Yina and Kamila are from Costa Rica. They don't like to run. What do they like to do?



4. Here are Sam and Kira. They are from Canada. They like to dance. What don't they like to do?

B. Listen and write about Sarah. Where is she from? What does she like to do?













PRACTICE PARTNER INSTRUCTIONS



- A. Help your practice partner review vocabulary for this lesson in the back of this book. Make sure they understand the meaning of the vocabulary.
- B. 1. Show your practice partner pictures of your friends and family and introduce them. Name things they like to do. Example: "This is my sister, Becky. She likes to swim and sing."
 - 2. Ask your practice partner to restate what you told them about your family and friends.
 - 3. Ask your practice partner to show you pictures of his or her family and to introduce them. For example, ask, "What is her name?" and, "What does she like to do?"
 - 4. Have your practice partner ask you questions about your family.
- C. 1. Help your practice partner talk about Sarah from Activity 6B.
 - 2. Help your practice partner introduce someone. (Use the photos below.)



Lucas, Brazil



Yina and Kamila, Costa Rica



Nitha, Thailand



Hans, Germany

EXPANSION ACTIVITIES: WITH GOD NOTHING IS IMPOSSIBLE









1. Learn the vocabulary: hip, wheelchair, attention, priesthood blessing

Based on a true story.

2. Listen and read. 3. Read aloud.



David is eight years old. He likes to run and play baseball. He plays with his friends.



One day when David wakes up, his left hip hurts. He can't walk well. He can't play with his friends.



The next day his other hip hurts. He can't walk at all. His mother takes him to the doctor.



The doctor runs tests. They find a problem with his hips. "He will be in a wheelchair soon," says the doctor.



"He might not be able to walk again." David's mother is very sad. She prays for help.



At first, David likes the attention from his friends. He is happy in the wheelchair.



Several days later, David is unhappy in the wheelchair. He wants to run and play with his friends.



He asks his father for a priesthood blessing. He says, "I know Heavenly Father can heal me."



A few weeks after the blessing, David is no longer in a wheelchair. He can walk again. He had faith, and Heavenly Father healed him.

- 4. Learn the vocabulary: faith, impossible, principle, action, power
- 5. Read aloud. Then listen.

Faith is to hope for things which are not seen, but which are true (see Hebrews 11:1; Alma 32:21). "Faith is a principle of action and of power" (Bible Dictionary, "Faith").

"If ye have faith . . . nothing shall be **impossible**" (Matthew 17:20).

- 6. Ponder: What is faith? How can faith help you learn English?
- 7. Write: Finish the sentence. With faith, I can _
- 8. Speak: Retell the story to three people. Then talk about how faith can help you learn English.

LESSON 3: INTERESTS

CONVERSATION: WHAT DO YOU LIKE DOING?









A. Listen. B. Listen and repeat. C. Write the missing word. D. Read aloud.

1. So, _____ do you like doing?

2. _______ , I like writing.

3. Really? _____ do you like doing that?

4. I like it _____ it's relaxing. What do you like doing?

5. I like playing ______ because it's good exercise.

6. I _____ like playing sports.

7. Why _____?

8. Because it's tiring. What are some things you don't like _____ ?

9. I don't like reading because it's _____



basketball doing boring not what Well because don't Why

ACTIVITY 2: VERB + ING









A. Study the chart.

| I / you / we / they | like don't like |
|---------------------|-----------------------|
| he/she/it | likes doesn't like |

(verb) + ing

B. Look at the pictures below. Listen and repeat.























C. Look at the pictures above. Write the missing word. Use the words in the box.

1. He likes

2. He doesn't like _____.

3. They like _

4. They don't like _____

5. She likes

____like swimming. 6. She __

7. They like _____

8. He _____ dancing.

9. They _____ reading. 10. She doesn't like

dancing like playing games painting cooking don't jogging doesn't likes reading bowling

| I like | |
|--------|-------|
| | LIIKE |

2. I don't like

ACTIVITY 3: ... BECAUSE ...







A. Listen to sentences 1–5. Choose the correct picture.


1a.

b.



2a.





4a.



5a.







b.



b.







B. Write a sentence with the words below. Use like/don't like and because.

- 1. They / go to the park / because / relaxing They like going to the park because it's relaxing.
- 2. I / not / do / crossword puzzles / because / boring_____
- 3. He / fish / because / fun
- 4. We / not / cook / because / difficult _____

C. Read. Choose the correct answer.

This is my friend Sonja. She likes painting because it's relaxing. She doesn't like cooking. She thinks it's tiring.

1. Sonja likes painting because it's __.

- a. fun
- b. relaxing
- c. exciting
- 2. Why doesn't Sonja like cooking?
 - a. Because she doesn't like relaxing.
 - b. Because she thinks it's boring.
 - c. Because it's tiring.

This is my friend Sami. He likes playing soccer because it's challenging and fun. He's a very good soccer player. He likes dancing, but he is a terrible dancer.



- 3. Sami likes playing soccer because it's ___.
 - a. challenging
 - b. relaxing
 - c. interesting
- 4. Sami likes dancing because he is a good dancer.
 - a. True
 - b. False

ACTIVITY 4: ASKING QUESTIONS—WHY?







A. Study the chart.

| | Asking Questions—Why? | | | | | |
|-----|-----------------------|-------------------|----------------------------|--|--|--|
| Why | do don't | you they we | like (<u>verb)</u> + ing? | | | |
| | does doesn't | he/she/it | | | | |

B. Read. Listen and repeat.

- 1. Why does she like going to the museum? She likes it because it's interesting.
- 2. Why doesn't he like playing cards? He doesn't like it because it's boring.
- 3. Why don't they like playing basketball? They don't like it because it's tiring.
- 4. Why do they like dancing? They like dancing because it's fun.

ACTIVITY 5: MEET SUNDAY







A. Listen. B. Read aloud. C. Answer the questions.



Sunday is a nurse.



He is from Nigeria, but he lives in Austria.



He likes working with old people because he feels happy with them.



He likes baking.



He likes smiling.



He likes African dancing.

| 1. What does Sunday like doing | g? |
|--------------------------------|----|
|--------------------------------|----|

2. Why does he like working with old people?

ACTIVITY 6: WRITE ABOUT YOUR FRIENDS







Write about three of your friends. What do they like doing? Why?

What don't they like doing? Why?

PRACTICE PARTNER INSTRUCTIONS





- A. Help your practice partner review the vocabulary for this lesson in the back of this book. Make sure they understand the meaning of the vocabulary.
- B. Help your partner answer the questions below using complete sentences. Help him or her practice asking other questions about the pictures.



Why do they like going to the park?



Why doesn't she like watching TV?



Why does he like dancing?



Why don't they like playing soccer?

C. Help your practice partner talk about these pictures using vocabulary from the lesson.









Help your practice partner talk about his or her interests. D. For example, ask, "What do you like doing? Why?" and, "What don't you like doing? Why not?" Help him or her ask you questions about your interests. Talk about three of your interests.

EXPANSION ACTIVITIES: GOD LOVES ME









- 1. Learn the vocabulary: violinist, worry, remember, know
- 2. Listen. 3. Read aloud.



My name is Lindsey. I'm a violinist. I dance while I play.



I write music. I eat cereal to get ideas for songs.





I had a problem. I wanted to be thin. I worried about eating all the time. I wasn't happy. I wanted to be happy. Many people love me. They helped me remember.



I remember that God loves me.



I know that I am a daughter of God.



I am a violinist, a song writer, and a YouTuber. I love to eat cereal.



And I'm a member of The Church of lesus Christ of Latter-day Saints.

- 4. Learn the vocabulary: commandment, eternity, truth, might, mind, strength
- 5. Read aloud. Then listen.

Elder Jeffrey R. Holland said: "My brothers and sisters, the first great *commandment* of all **eternity** is to love God with all of *our* heart, **might**, **mind**, and **strength**. . . . But the first great truth of all eternity is that God loves us with all of His heart, might, mind, and strength" ("Tomorrow the Lord Will Do Wonders among You," Ensign or Liahona, May 2016, 127).

- 7. Ponder: What does this quote mean? How do you feel God's love for you?
- 8. Write: I feel God's love for me because __
- 9. Speak: Tell three people how you know God loves you.

LESSON 4: FAMILY AND FRIENDS

CONVERSATION: WHO IS IN YOUR EXTENDED FAMILY?









A. Listen. B. Listen and repeat. C. Write the missing word. D. Read aloud.

| 1.5 | 50, | tell | me | about | your | extended | l |
|-----|-----|------|----|-------|------|----------|---|
|-----|-----|------|----|-------|------|----------|---|

- 2. Well, I _____ two uncles, an aunt, and a cousin.
- 3. Oh, _____ one cousin?
- 4. I have 10 . . .
- 5. Yeah, my cousin and I _____ live together.
- 6. Oh, _____?
- 7. How old she?
- 8. She's 20 years old, a little _____ than me.
- 9. She actually works in the _____ building as I do.
- 10. Oh! _____ does she work?
- 11. She _____ at the bank.



same family cousins really works Where have younger just is actually

ACTIVITY 2: FAMILY MEMBERS



A. Study the chart.

| | Masculine | | | | | | | | |
|------------------------|-----------|--------|--------|---------------|----------------|------------|-------------|--|--|
| grandfather grandpa | uncle | nephew | cousin | father-in-law | brother-in-law | stepfather | stepbrother | | |
| | Feminine | | | | | | | | |
| grandmother grandma | aunt | niece | cousin | mother-in-law | sister-in-law | stepmother | stepsister | | |

- B. Read and choose the correct answer.
- 1. This is Katya. Her brother has a child. Katya is_____.
 - a. an aunt
 - b. an uncle
 - c. a grandmother
- 3. My name is An. This is my uncle's child. This is my _____.
 - a. cousin
 - b. niece
 - c. nephew



- 4. This is Ines. She is my brother's wife.
 - She is my _____. a. mother-in-law

2. This is Luis. He is with his

a. grandmother

c. grandfather

father's father. He is with his____

b. uncle

- b. stepsister
- c. sister-in-law





ACTIVITY 3: USING "HAVE" AND "BE" VERBS

A. Study the chart. B. Write the correct form of the verb *have* or *be* in each sentence.

| The Verb Be | | | | |
|--------------------|---------|--|--|--|
| l am | tall | | | |
| you / we / they | thin | | | |
| are | old | | | |
| he / she / it | married | | | |
| is | bald | | | |

| 1. My sisters and I | long hair. |
|---------------------|-------------|
| | 10119 Half. |
| | |

- 2. My grandmother _____ short.
- 3. I look like my dad. We _____ the same nose.

| The Verb Have | | | | |
|----------------------|------------|--|--|--|
| l have | long hair | | | |
| you / we / they | blue eyes | | | |
| have | curly hair | | | |
| he / she / it | glasses | | | |
| has | a beard | | | |

- 4. I have one cousin, and he _____ dark eyes.
- 5. My aunt and uncle _____ divorced.
- 6. My grandfather _____ a mustache.

ACTIVITY 4: DESCRIBING PEOPLE





A. Listen. Choose the best picture.

















B. Write a sentence.

Example: My grandmother / short hair.

My grandmother has short hair.

- 1. My great-grandfather / a beard
- 2. My brother and my sister / quiet

- 3. My sister / curly hair
- 4. My grandparents / old
- 5. My niece / tall

C. Listen. Write three things that you hear.



She has ______. She is ______.



She is _____



_____. He is ______. She is _____



She is my ______. She is my ______. He is my ______. She is my _____. She has ______. He has ______. She has ______.

ACTIVITY 5: FORMING QUESTIONS







A. Study the charts.

| Yes/No Questions | | | | | |
|------------------|------------|---------------------------------------|--|--|--|
| Are | you / they | married? | | | |
| ls | he / she | cousins? athletic? | | | |
| Do | you / they | have children? | | | |
| Does | he / she | like playing soccer? have a beard? | | | |

| В. | Listen | and | write | the | questi | ion y | ou l | hear. |
|----|--------|-----|-------|-----|--------|-------|------|-------|
|----|--------|-----|-------|-----|--------|-------|------|-------|

| 1. | | | |
|----|--|--|--|
| | | | |

| 2 | | | |
|-----|--|--|--|
| ≺ . | | | |

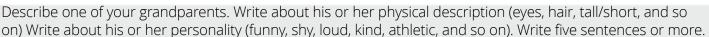
| "Wh-" Questions | | | | | | |
|----------------------------------|------------|------------------------|----------------|--|--|--|
| What do you / they does he / she | | like doing? | | | | |
| Where | do does | you / they he / she | live? work? | | | |
| How many | do does | you / they he / she | have? | | | |
| How old | are is | you / they he / she | ? | | | |

| 4. | | | | |
|----|--|--|--|--|
| | | | | |

| 5. | | | |
|----|--|--|--|
| | | | |

| 6 | | | |
|----|--|--|--|
| Ο. | | | |

ACTIVITY 6: MY FAMILY



Example:

My grandmother is a wonderful woman. She has short gray hair. She is a really good cook. She always has candy for the grandchildren. She is a widow.



PRACTICE PARTNER INSTRUCTIONS





- A. Help your practice partner review the vocabulary for this lesson in the back of this book. Make sure they understand the meaning of the vocabulary.
- B. Look at the pictures below. Help your practice partner think of questions they could ask the people in the pictures. For example, ask, "Are you married? Is this your grandfather? Are you cousins? How old is your grandson?" Then show them your own family photos, and help them ask you questions.

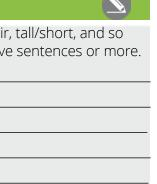








- C. Look at the pictures in Activity 4. Help your practice partner describe the people in the pictures. They should include physical descriptions and personality. Then ask your practice partner to:
 - 1. Describe a cousin.
 - 2. Describe a grandparent.
 - 3. Describe a brother or sister.
 - 4. Describe an aunt.
 - 5. Describe a parent.



EXPANSION ACTIVITIES: A SMELLY FAMILY HISTORY









- 1. Learn the vocabulary: pioneer, wagon chase, smell, skunk, stink
- 2. Listen. 3. Read aloud.



John loves this story about his great-great-grandfather Henry Williams Nichols.



Henry is a pioneer. He guards the wagons.



One night, he sees an animal running around the tents. He picks up a big stick.



He chases the animal far from the camp. He hits the animal with the stick.



He smells something terrible. The animal is a skunk. Now he smells terrible!



He has to wash his clothes and throw away his shoes.



The next morning he has to eat breakfast by himself. He takes many baths because he stinks.



John laughs every time he reads this story! He loves his great-great-grandfather.

- 4. Learn the vocabulary: ancestor, sacrifice, forefathers, plant, promise
- 5. Read aloud. Then listen.

"And he [Elijah] shall **plant** in the hearts of the children the **promises** made to the fathers, and the hearts of the children shall turn to their fathers" (Doctrine and Covenants 2:2).

- 6. Ponder: What do you know about your ancestors? What can you learn from their history?
- 7. Write about one of your ancestors. Write as much as you can. _
- 8. Speak: Talk about this ancestor to three people.



LESSON 5: FAMILY AND FRIENDS

CONVERSATION: WHAT IS YOUR FAMILY LIKE?









A. Listen. B. Listen and repeat. C. Write the missing word. D. Read aloud.

1. My mom is _____ than my dad.

2. My dad is short and he has a _____.

3. He's really _____.

4. Really? _____ your mom like?

5. She is quiet and _____.

6. I'm more _____ than my mom but I'm shorter _____ her.

7. Is your dad _____?

8. No, he isn't. He's _____. He always makes jokes.

9. He's _____ and he wears glasses.



than quiet funny What's like thin beard bald taller outgoing

ACTIVITY 2: COMPARING PEOPLE—ADJECTIVE + "-ER THAN"









A. Study the chart.

| 1 | am |
|-----------------|-----|
| you / we / they | are |
| he / she | is |

"(adjective)" + -er than

you him / her them my sister my uncle my mother

B. Listen to sentences 1–6 and repeat aloud.



3.







C. Write a sentence using "(adjective)" + "-er than." Use the words given.

Example: Sara, Ethan (tall) ____sara is taller than Ethan.



1. Kylie, Sam (loud)



2. Danilo, Grandma (young)



3. Odalys, Paula (short)





A. Listen to sentences 1–4 and repeat aloud.









B. Listen again. Write what you hear.

- 1. My cousin, my sister (athletic)
- 2. Cars, bicycles (expensive)

- 3. Jacques, other chefs (competitive)
- 4. My uncle, my aunt (generous)

C. Listen to the question. Answer aloud in a complete sentence.











Culture tip: It is considered rude in the U.S. to say that someone is fat.

ACTIVITY 4: AM LIKE / LOOK LIKE









A. Listen to the examples. Repeat aloud.

B. Listen to sentences 1–5. Choose the best picture.



Example 1 I **am like** my mom. We both like to read.



Example 2 I **look like** my dad.





















ACTIVITY 5: CHLOE'S FAMILY REUNION







A. Listen to the story.













B. Listen to the questions. Answer aloud, then write your answer.



| 1 | | | |
|----|--|--|--|
| | | | |
| 2. | | | |
| | | | |
| 3. | | | |

| т. | | | |
|----|--|--|--|
| | | | |
| | | | |
| | | | |
| _ | | | |
| | | | |
| _ | | | |

| _ | | |
|---|--|--|
| 6 | | |
| | | |

C. Retell the story. Listen to the example.

ACTIVITY 6: COMPARE YOURSELF TO YOUR FAMILY

Use words from this lesson to compare yourself to your family. Write 1 or 2 sentences for each. Examples: "I am funnier than my brother." "We are both athletic."

| 1. brother/sister_ | | | |
|--------------------|--|--|--|
| _ | | | |

- 2. cousin _____
- 3. aunt/uncle_____
- 4. parent____
- 5. grandparent_____





PRACTICE PARTNER INSTRUCTIONS

- A. Help your practice partner review the vocabulary for this lesson in the back of this book. Make sure they understand the meaning of the vocabulary.
- B. Ask your partner to retell the story, "Chloe's Family Reunion." Ask them to tell you about a time they got together as a family. Ask, "Have you been to a family reunion? Tell me about some of your family members that were there. What did you do together? How did you feel? Were you shy, like Chloe?" Let them ask you the same questions.
- C. Ask your partner to make sentences comparing himself or herself to family members using these words: tall/short, big/small, young/old, loud/quiet, strong, intelligent, beautiful, athletic, generous, thoughtful, patient, outgoing, competetive, funny, nice. Then look at the pictures below and ask the questions.

Megan **looks like** her mom. They both have blonde hair and blue eyes. Ask: Who do you look like?



Eva is like her dad. They both like to write stories. Ask: Who are you like?












- 1. Learn the vocabulary: muscular dystrophy, active, take away, great attitude, gold medal, price tag
- 2. Listen. 3. Read aloud.



My name is Vance Luis Taylor. I live in Washington, DC. I work near the White House.



My mom said, "You may not be as strong as other kids. But you can be smart. You can be funny. You can be active."



"Muscular dystrophy can't take those things away from you."



My wife should get the gold medal for marriage. She's an amazing wife!



We're blessed to have two beautiful daughters. I wanted them to be smart and ugly. They are both smart and beautiful.



From the second they were born, they just wrapped me around their little fingers.



"He has such a great attitude and just loves to have fun. He loves life. He's a great father."



I believe that friends and family are what make life worth living. There's just no way to put a price tag on that.

- 5. Learn the vocabulary: uprightly, essential, turn, qualities
- 6. Read aloud. Then listen.

"And they shall . . . teach their children to pray, and to walk **uprightly** before the Lord" (Doctrine and Covenants 68:28).

"Perhaps the most **essential** of a father's work is to **turn** the hearts of his children to their Heavenly Father"

(D. Todd Christofferson, "Fathers," Ensign or Liahona, May 2016, 94).

- 7. Ponder: What are some good **qualities** for a father to have?
- 8. Write: Make a list of **qualities** a good father has. _____
- 9. Speak: Talk about how a good father is like our Heavenly Father. Tell three people.

LESSON 6: FEELINGS AND EMOTIONS

CONVERSATION: HOW ARE YOU?









A. Listen. B. Listen and repeat. C. Write the missing word. D. Read aloud.

1. Hey, Andrea, are you _____?

2. You look _____.

3. Well, I'm kind of .

4. Oh, no! _____ happened?

5. _____ are you frustrated?

6. I just _____ a fight with my brother.

7. But _____ OK. I'll ____ all right.

8. Wow! I'm ______. Is he _____ at you?

9. Yeah, it's ______ I broke his _____.



all right What it's frustrated sad because brother sorry mad had phone be Why

ACTIVITY 2: IS EVERYTHING OK?





A. Listen to the question. Write how the person is feeling. Choose from the words in the box.



No, I am frustrated.



Yes, she _



No, _







Yes, _

surprised amused afraid tired frustrated mad sad bored angry embarrassed happy calm

ACTIVITY 3: WHEN DO YOU FEEL . . . ?

A. Listen to sentences 1–6. Decide if you agree or not. Circle your answer.



a. So do I. b. I don't.



a. So do I. b. I don't.



a. So do I. b. I don't.



a. So do I. b. I don't.



a. So do I. b. I don't.



a. So do I. b. I don't.

ACTIVITY 4: WHEN DO YOU FEEL HAPPY?









A. Read the sentence. Choose the picture that matches the sentence.













- ____5. I feel happy when I laugh with my friends.
 - ____6. I feel happy when I'm outside in nature.
 - _____7. I feel happy when I do family history.
 - _____8. I feel happy when I go to the temple.
- \underline{f} 1. I feel happy when I am with my family.
- ____2. I feel happy when I serve someone.
- _____3. I feel happy when I hear beautiful music.
- ____4. I feel happy when I eat good food.

B. Answer the questions in a complete sentence. Practice saying the questions and answers aloud.

Example: When do you feel sad? <u>I feel sad when my children are sad.</u>

- 1. When do you feel happy? _____
- 2. When do you feel mad? _____
- 3. When do you feel afraid?_____
- C. Read the questions, and respond aloud. Listen to the examples.
 - 1. When do you feel calm?
- 3. When do you feel frustrated?
- 2. When do you feel nervous?
- 4. When do you feel exhausted?

ACTIVITY 5: SHOWING EMPATHY





A. Listen to the situation. Choose the response that shows empathy.



- 1. Your response:
 - a. Wow! That's amazing!
 - b. I'm sorry.
 - c. What happened?



- 3. Your response:
 - a. I'm sorry. That's hard.
 - b. Are you all right?
 - c. I hope you have a great day!



- 2. Your response:
 - a. That's great!
 - b. Oh, no! Are you OK?
 - c. Where are you?



- 4. Your response:
 - a. Wow. That's great.
 - b. I'm sorry. That's hard.
 - c. Is everything OK?

ACTIVITY 6: KING SINBAD'S FALCON









A. Learn the vocabulary: forest, thirsty, mountains, falcon, drink, spill, sword, poisonous snake

B. Listen to the story. Then read aloud.



Sinbad was a king in Persia. He was young and energetic. But he was not calm. He often got angry.



He had a beautiful house next to a big forest.



And he had a falcon. He loved this falcon. The falcon ate out of Sinbad's hand.



The falcon slept next to Sinbad. It was a calm and obedient falcon. "You are my best friend," he told the falcon.



One day, Sinbad got lost in the forest. He was very thirsty. He looked for water close to the mountains. He looked for water near the trees.



Finally, he found some water. He put water in his cup. He put the cup to his lins



But the falcon hit the cup out of his hands. The water spilled on the ground.



Sinbad put water in the cup again. But the falcon hit the cup again. The water spilled again.



Now Sinbad was very angry. "You are a disrespectful bird," Sinbad said. He pulled out his sword and killed the falcon.



He put his cup in the water. Then he saw a poisonous snake in the water. The water was poisonous.



He picked up the falcon and held it in his hands. "Oh, my friend," he cried. "You helped me. And I killed you." Sinbad was very sad. "I was an angry king," he said. "But I will be kind now."

| C. Write what you hear. | |
|-------------------------|----|
| 1 | 2 |
| 3 | 4 |
| 5 | 6 |
| 7. | 8. |

PRACTICE PARTNER INSTRUCTIONS





- A. Help your practice partner review the vocabulary for this lesson in the back of this book. Make sure they understand the meaning of the vocabulary.
- B. Ask your partner to retell the story, "King Sinbad's Falcon" in their own words. Ask questions about the story. For example, ask, "How did Sinbad often feel? What animal did he have as a friend? What happened in this picture? How did Sinbad feel at the end of the story? Do you like this story? Why or why not? What did you learn from this story?"
- C. Look at the questions in Activity 4C. Let your partner ask you these questions, and answer them. Then ask your partner to answer them.

D. Look at the pictures. Help your practice partner make questions they could ask the person. Examples: "Are you OK? Is something wrong? What happened? How are you feeling? Why are you . . . ?"









E. Ask your practice partner how they are feeling today and why they feel that way.

EXPANSION ACTIVITIES: THE SHOES









- 1. Learn the vocabulary: field, silver dollar, hid (hide)
- 2. Listen. 3. Read aloud.



Two boys walked down a road. They saw an old coat and shoes by the road.



They saw a man working in the field. The younger boy said, "Let's hide the shoes! It will be fun!"



The older boy didn't think that was a good thing to do. He said, "Let's put money in the shoes instead."



So they put a silver dollar in each shoe. Then they hid and watched.



When the man came back, he looked tired. He put on his shoe and felt something hard.



He pulled the dollar out of his shoe. He was surprised.



He put the other shoe on and found the other dollar. He was surprised again.



Then he knelt down and prayed. He thanked Heavenly Father for the money.



His wife was sick and his children didn't have food. He was very grateful. The boys felt happy.

- 4. Learn the vocabulary: notice, watch over
- 5. Read aloud. Then listen.

"God does **notice** us, and he **watches over** us. But it is usually through another person that he meets our needs" (*Teachings of Presidents of the Church: Spencer W. Kimball* [2006], 82).

- 6. Ponder: How do you feel when you help others? How do you feel when others help you?
- 7. Write about a time when someone helped you. _
- 8. Speak: Tell the story to someone. Tell about a time when someone helped you.

LESSON 7: NEEDS

CONVERSATION: ASKING FOR HELP

))9







A. Listen. B. Listen and repeat. C. Write the missing word. D. Read aloud.

- 1. Hey, _____ you pick Sarah up after school today?
- 2. Actually, I ______ because I've got a meeting at that time. Sorry.
- 3. OK . . . _____ you give her a ride to school tomorrow morning?
- 4. I _____ to take John to the doctor.

 Unfortunately, that won't work either. I've got to
 - make an important _____ at 8:00 a.m.
- 5. OK, I'll _____ her off tomorrow.
- 6. But what about tomorrow afternoon? Maybe I could _____ her up then?Oh, can you?Yeah.
- 7. That would be wonderful! I'll _____ John to the doctor tomorrow afternoon, then.

 All right, sounds like a plan.



phone call can't could pick need drop can take

ACTIVITY 2: MAKING REQUESTS









A. Study the chart. Read the sentences. Listen to sentences 1–6, and repeat.

| Polite Requests | Direct Requests | Some Possible Answers |
|---|--------------------------------|--|
| Will you Would you Can you Could you | l need you to l want you to | Yes, I will/can No, I won't/can't because |



Will you turn on the light?



Can you give me a ride?



I need you to lock the gate.



I want you to buy milk.



I can't because I have to help my parents.



I won't because I broke my arm.

B. Write a request with the words given.

Example: you / Could / pick up / your sister? <u>could you pick up your sister?</u>

- 1. Can / make / you / dinner _____
- 2. help / you / cook / Will _____
- 3. clean / you / Could / help _____
- 4. want / I / to clean / you _____
- 5. the sink / Would / fix / you _____

C. Read the request. Say a more polite form of each request. Listen to the examples.



I need you to paint the wall.



I want you to lend me a coat.



I need you to make a doctor's appointment for me.



I want you to send an email every Monday.



I want you to carry these bags.



I need you to take me to the market.

D. Write a more polite form of each request.

1.



I want you to wash these clothes.

Would you wash these clothes?



I need you to clean the floors.

3.



I want you to give your cousin a ride.

4.

2.



I want you to send an email with my schedule.

E. Listen to sentences 1–6. Write the number next to the correct response.



- ____a. Yes, I will be at your house at 6:00.
- ____b. Yes, I will send that email right now.
- ____1__c. No, I can't because I have plans at 10:00.
- _____d. No, can I bring drinks instead?
- _____e. Yes, I will drop it off in an hour.
- ____f. No, I don't know how to fix that.

ACTIVITY 3: I NEED HELP







A. Read the situation. Say a request. Listen to the example answers.



Example:

You need to take the bus to work. You do not have enough money. You turn to your brother and say:

"Can you give me some money for the bus?"

- 1. You need to take your child to school. Your keys are locked in the car. You call your friend and say:
- 3. Your tooth really hurts. You need to go to the dentist. You do not have a car. You call a friend and say:
- 2. You want to clean your apartment. The kitchen and bedroom are messy. You talk to your child and say:
- 4. It is late at night. Your neighbor is playing loud music. You want to go to sleep. You call your neighbor and say:

ACTIVITY 4: I'M LATE





A. Read the sentence, and write a response.

You are late to a meeting because you locked your keys in the car. Write an email to a friend. Write why you are late. Write 3 direct requests.



PRACTICE PARTNER INSTRUCTIONS





- A. Help your practice partner review the vocabulary for this lesson in the back of this book. Make sure they understand the meaning of the vocabulary.
- B. Look at the pictures below. Help your practice partner make two requests for each picture. Make one polite request and one direct request.

Examples:

Polite: "Could you teach me how to cook?"

Direct: "I need you to teach me how to cook."













- C. Help your practice partner make requests with the words below.
 - 1. pick up the garbage.
- 2. wash the dishes
- 3. sweep the floor
- 4. help me study







Luke 10:25-37



- 1. Learn the vocabulary: thieves, robbed, Jew (Jewish), Samaritan, innkeeper

2. Listen. 3. Read aloud.



One day a man was walking on the road to Jericho. Thieves robbed and beat him. They left him on the road, almost dead.



Soon a priest came by and saw the man. The priest walked by on the other side of the road. He did not help the man.




Another man who worked in the temple came by. He saw the injured man.



But he did not help the man either. He walked by on the other side of the road.



Then a Samaritan man came by. The Samaritan felt sad for him.



The Samaritan helped the man. He took care of the man's wounds and put clothes on him.



The Samaritan took the man to an inn. He cared for him until the next day.



Before the Samaritan left, he gave money to the innkeeper. He told him to take care of the man.



lesus told this story. He wants us to be like the Samaritan and help others.

- 4. Learn the vocabulary: least, brethren
- 5. Read aloud. Then listen.

"Inasmuch as ye have done it unto one of the least of these my **brethren**, ye have done it unto me" (Matthew 25:40).

- 6. Ponder: Who needs your help? How can you help them?
- 7. Write: Make a list of people you can help. Write one thing you can do to help each person. _
- a. Talk about how you are going to help these people. 8. Speak:
 - b. Retell the story of the good Samaritan to three people.

LESSON 8: AT HOME

CONVERSATION: WHERE DO YOU LIVE?









A. Listen. B. Listen and repeat. C. Write the missing word. D. Read aloud.

1. Hey Rick, where do you live?

2. I live on 231 Baker _____. Do you know that area? It's in a _____ part of Jackson.

3. Oh, yeah. Do you like _____ there?

4. Not really. My _____ is small, and there's a lot of traffic. It's pretty _____ and not very safe.

5. That's too bad. I live on 1612 Orange Grove _____ It's in a _____ part of Gulfport.

6. Oh, yeah. How do you like it, Lisa?

7. I love it! The ______ is quiet, and the houses are old and ______.

8. That sounds nice! I'd like to _____ to a place like that someday.



lively noisy Street neighborhood move historic Road living house beautiful

- E. Choose the correct answer.
- 1. Why doesn't Rick like where he lives?
 - a. The neighborhood is too small.
 - b. It is too quiet and old.
 - c. His house is old and small.
 - d. It is too noisy and not safe.

- 2. Where does Lisa live?
 - a. In a historic part of town.
 - b. In a new neighborhood.
 - c. On a lively avenue.
 - d. Next to a busy street.

ACTIVITY 2: WHERE I LIVE





A. Listen to sentences 1–5, and repeat.











| R | listen : | to. | sentences | 1_4 | W/rite | what v | /OII | hear |
|----|----------|-----|-------------|------|--------|--------|-------|--------|
| ◡. | | CO | SCHICCHICCS | 1 1. | VVIICC | vviiac | y O G | iicai. |

1. ______ 3. ____

2. ______ 4. ____

ACTIVITY 3: DESCRIBE THE PLACE








A. Look at the picture. Use the words below to talk about the picture. Say at least three things about each picture. Use complete sentences. B. Listen to the examples.

safe, unsafe, quiet, noisy, busy, crowded, historic, new, peaceful, lively, beautiful, ugly, popular, modern, dry











ood area

C. Look at each picture. Use the words above to write about the picture. Write at least two complete sentences.



village



street



neighborhood

D. Listen to each description. Choose the picture that matches.





















ACTIVITY 4: PREPOSITIONS OF LOCATION—IN AND ON





A. Study the chart.

B. Write the correct missing word. Say the sentence aloud.

| Llive | on | a noisy street . a busy road . the coast . |
|-------|----|---|
| Tilve | in | a crowded city . a quiet neighborhood . a small town . the mountains . |

- 1. I live ____ a peaceful town.
- 2. She lives ____ a crowded street.
- 3. They live ____ an unsafe neighborhood.
- 4. Do you live ____ the city?
- 5. Do you like living ___ the coast.
- 6. We live ____ the mountains.
- 7. He lives ____ a new road.

ACTIVITY 5: TABATA'S STORY







A. Listen to the story. Tell the story to someone.

















B. Answer the questions.

| 1. Where did ' | Tabata grow up? | |
|----------------|-----------------|--|
| | 0 1 | |

- 2. Did she like her home? Why? _____
- 3. Why did she feel safe in Nicaragua? _____

C. Describe your hometown. Write 2 or 3 sentences. Do you like living there? Why or why not?

| 1 | | | | |
|---|--|--|--|--|
| | | | | |
| | | | | |

4. What did she do there? _____

PRACTICE PARTNER INSTRUCTIONS





- A. Help your practice partner review the vocabulary for this lesson in the back of this book. Make sure they understand the meaning of the vocabulary.
- B. Ask your practice partner to answer the questions using the pictures and words given. Help them make complete sentences.

Where do you live?



quiet neighborhood

Where do they live?



busy street

Where do you live?



the coast

Where does she live?



crowded city

Where does he live?



apartment building

C. Look at the pictures. Imagine you live there. Take turns asking each other, "Do you like living here? Why or why not?" Help them answer in a complete sentence.











Take turns describing your hometown. What is the neighborhood like? Describe where you live now. Do D. you like living there? Why or why not?

EXPANSION ACTIVITIES: HOME IS WHERE YOUR FAMILY IS









- 1. Learn the vocabulary: smoke, everywhere, on fire, crawled, ladder, burned, destroyed
- 3. Read aloud. 2. Listen.



Johnny woke up. It was dark in his bedroom. He smelled smoke. He jumped out of bed.



He yelled for his parents. They woke up. They saw the smoke too.



His dad ran to get his little sister out of her room. There was smoke everywhere. The house was on fire!



They all crawled to a window and got out on the roof. His dad found the ladder. They got out of the house safely.



His mom called the fire department. The house burned for a long time. All of Johnny's things were destroyed.



A neighbor said, "Johnny, it's too bad your home burned down."



Johnny thought for a moment and said, "Oh, that was not our home. That was just our house.



We still have our home. We just don't have any place to put it right now."



Johnny knew that a home is where your family is.

- 4. Learn the vocabulary: treasure, heaven
- "Where your **treasure** is, there will your heart be also" 5. Read aloud. Then listen. (Luke 12:34).

"Home can be a *heaven* on earth when we are filled with love" ("Home Can Be a Heaven on Earth," Hymns, no. 298).

- 6. Ponder: What is the difference between a house and a home? How do you make your house into a home?
- 7. Write three things you can do to show more love in your home.
- 8. Speak: Tell the story to three people.

ENGLISHCONNECT 2

LESSON 9: AT HOME









| CONVERSA | IION. WHI | EKE DID TO | U GROW UP? | | <i>n</i>) 3 | (1) | | 9 |
|-----------------------|---------------------------------|--------------------|--|----------------|----------------------|----------------------|---------------------|-----|
| A. Listen. B. | Listen and | repeat. C. V | /rite the missing wor | d. D. Read alo | ud. | | | |
| 1. Yuna, where | e did you | up? | | - | * | Control of the last | Z | |
| | ah. Have yoo | u heard of O n? | Thu | | | | | |
| 2. My house v | vas | a | oig park and | - | War and the second | 4.00 | | |
| a sch | | the street. B | ut later we moved. | | | | | |
| 3. I don't reme | ember much | n about my h | ouse when I | | | | | |
| younger, bu | ut we lived _ | a g | rocery store. So, Yur | a, | | | | |
| what were y | ou like wher | n you | little? | | | | | |
| 4. I was actua | | , mostly | well-behaved. I | a | there was shy was | | | |
| E. Choose the | e correct ans | swer. | | | | | | |
| Yuna's hou a. a pa | se? ark rocery store | reet from | 2. What was Yuna l was a child? a. shy b. quiet c. disobedient | | a. acro b. far f | ss the st | reet grocery sto | ore |
| ACTIVITY 2 | : THERE W | AS / THERE | WERE | | | |))? <u> </u> | |
| A. Study the | chart. | Е | . Choose the correct sentence aloud. List | | | ere. Say tl | he | |
| Singu | ular | | Plural | Ch | 1 | a lot c | of dogs in r | ηv |
| There was | a dog a school a house | There wer | many dogs schools two houses | | neighborho a. Th | | | , |
| house. a. T | a lake here was here were | next to my | 3 a b across the street fro a. There was b. There wer | m my home. | | | | ds |
| street. a. T | a sch here was here were | ool on my | 6 taneighborhood. a. There was b. There wer | | not far from | where I I ere was | ived. | gs |



Example: There was a tree in front of the house.

ACTIVITY 3: THE PAST TENSE BE AND HAVE







| | Be (| Past) | | Have (| Past) |
|-------------------|------|--|-------------------|--|-------------|
| I | was | Adjective well-behaved | 1 | | Noun |
| you we they | were | athletic Prepositional Phrase | you we they | a dog a lot of friends a big house | |
| he / she / it | was | in front of the house near the park | he she it | | a small car |

A. Study the chart. B. Answer the questions using the words and pictures given. Listen to the examples.



silly









athletic Example: What y

Example: What was your cousin like as a child?

3. What were you like as a teenager?

He was athletíc.

- 1. What were you and your sister like as children?

2. What was your brother like as a child?

- 4. What were you like as a child?
- 5. What were your parents like?

C. Listen to the sentences about Izak. Then answer the question. Choose all that are correct.



- 1. What was true about Izak?
- a. Izak lived across from the market.
- b. Izak lived close to the market.
- c. Izak was disobedient at home.
- d. Izak was shy when he was a child.
- e. Izak was helpful at the market.
- f. Izak's house had a black gate.
- D. Look at the pictures. Write an answer to the question in three complete sentences using had.
- 1. What did Izak and his family have when he was growing up?







ACTIVITY 4: GORDON TELLS A STORY







A. Listen and read.

B. Read aloud.



Gordon Parks was born in 1912 in a small town. His home was full of love. But his town was not. "Black kids can't play sports," said his high school coach.



When he was 15, his mom died. He moved in with his older sister. She lived in a big city. The neighborhood was crowded, noisy, and unsafe.



He argued with his brother-in-law. He had to move out. For many months, he lived on the streets.



One day he was very hungry. He thought, "Maybe I can steal some money." He saw a man. He pulled out his knife. He started to shake.



He thought about his mother. She had taught him to be good. "Sir," he said, "could you buy this knife? I'm so hungry. It costs one dollar." The man said, "No." Then he gave Gordon two dollars.



After that, Gordon worked hard. One day he bought a used camera. He took pictures of the noisy streets. He took pictures of poor people in big cities.



Soon, people paid him to take pictures. He went back to his small town. He took pictures of his school and his friends.



His pictures told new kinds of stories. They were stories of people in unsafe neighborhoods. They were stories of people who were angry.



They were also stories of people who were kind. And they were stories of people who were hopeful. What is it like where you live? What kind of stories can you tell?

PRACTICE PARTNER INSTRUCTIONS





- A. Help your practice partner review the vocabulary for this lesson in the back of this book. Make sure they understand the meaning of the vocabulary.
- B. Look at the questions in Activity 3B. Use those questions to ask your practice partner questions about their childhood. Substitute vocabulary when needed. For example, if they don't have siblings, ask about cousins. Help them say as much as they can. Then ask more questions. For example, ask, "Who were their friends? What were their friends like?" Then let them ask you the same questions.
- C. Talk about your childhood homes. Ask, "What type of home did you have? What did your home look like? Where did you live? What was close by? Who lived there with you?" Can they describe the home they live in now? Now let them ask you about your childhood home.
- D. Help your practice partner retell the story of Gordon Parks. Talk about the story. Did you like it? Why or why not? Tell a story about your neighborhood. Ask your partner to tell a story about their neighborhood.

EXPANSION ACTIVITIES: THE PRODIGAL SON









1. Learn the vocabulary: prodigal, inheritance, sinned, wasted, worthy, celebrate

Luke 15:11-24

2. Listen.

3. Read aloud.



A rich man had two sons. The younger son said to his father, "I want my inheritance now." The father gave his son the money.



The son took the money and left home. He went to another country. The son sinned. He wasted all of the money.



Finally, the son had no money. He had no house. He had no food. He got a job feeding pigs. The son was hungry. He wanted to eat the pigs' food.



He thought of his father. "My father's servants have food," he thought. "I will go home to my father. I will be his servant."



He went to his father's home. His father saw him coming.



The father ran to meet him. The father put his arms around his son and kissed him.



The son said, "I am sorry. I have sinned. I am not worthy to be your son. Can I be your servant?"



But the father said to the servants, "Bring the best clothes for my son!" He put a ring on his finger.



The father told the servants to prepare a feast. He wanted everyone to celebrate. The son had sinned. But he repented and returned home.

- 4. Learn the vocabulary: glory, immortality, eternal life
- 5. Read aloud. Then listen.

"For behold, this is my work and my **glory**—to bring to pass the **immortality** and **eternal life** of man" (Moses 1:39).

"A loving Heavenly Father has but two desires for His children . . . : **immortality** and **eternal life**, 'which means life with Him back home'"

(Russell M. Nelson, in R. Scott Lloyd, "God Wants His Children to Return to Him, Elder Nelson Teaches," Church News, Jan. 28, 2014, ChurchofjesusChrist.org).

- 6. Ponder: Why did the father forgive his son? How is Heavenly Father like this father?
- 7. Write one thing you learned from the story "The Prodigal Son."______
- 8. Speak: Tell three people what you learned from the story "The Prodigal Son."

LESSON 10: DAILY ROUTINES

CONVERSATION: WHAT DO YOU DO EVERY DAY?







A. Listen. B. Listen and repeat. C. Write the missing word. D. Read aloud.

- 1. Tell me what you do _____ day.
- 2. I _____ get up at 7:00 and then I ____ go to work at 8:00.
- 3. _____ I go out with friends after work.
- 4. You sound _____.
- 5. _____ do you go shopping?
- 6. I only go about _______.



busy once a month every usually usually always Sometimes When

E. Choose the correct answer.

- 1. What does Viktor do at 8:00 a.m.?
 - a. He gets up.
 - b. He goes to work.
 - c. He eats breakfast.
- 2. How often does Viktor go out with friends?
 - a. He sometimes goes out with friends after work.
 - b. He usually goes out with friends on the weekend.
 - c. He goes out with friends once a month.

ACTIVITY 2: FREQUENCY WORDS









A. Study the charts.

| a lot | |
|------------|-----------|
| | always |
| | usually |
| | sometimes |
| | never |
| not at all | |

| Using Frequency Words | | | | | | |
|-----------------------|--------------------|---------------|---------------|--|--|--|
| subject | frequency word | verb | | | | |
| I / You / We / They | always usually | go shopping | on Thursdays. | | | |
| She / He | sometimes never | goes shopping | | | | |

B. Place the sentences in order of frequency. 1= most frequent, 3 = least frequent



- 3 I never go to the movie theater.
- 1 I always watch movies on my phone.

- ___ I usually eat lunch at work.
- ___ I sometimes eat lunch at a restaurant.
- 2 I sometimes watch movies with my family. ___ I always eat lunch at home on Sundays.



- _ I always go to church on Sundays.
- ___ I never go out with friends on Sundays.
- __ I sometimes visit my cousins on Sundays.



- I sometimes have breakfast on Saturdays. ___ I usually go to work at 8:00 a.m.
- __ I never have breakfast during the week.
- __ I usually have breakfast on Sundays.



- ___ I never leave work before 4:00 p.m.
- ___ I sometimes stay at work until 7:30 p.m. ___ I usually cook dinner for myself.



- _ I always eat dinner around 8:00 p.m. ___ I sometimes have dinner with friends.

C. Read each description. Answer the questions aloud. Use frequency words. Listen to answers 1–5.



Yaya works during the week. On Mondays, Tuesdays, and Wednesdays, Yaya goes to work at 7:00 a.m. On some days she goes to work at 10:00 a.m.



Yaya wakes up at 5:30 every day. She exercises after she wakes up.



Each morning, Yaya gets dressed and brushes her teeth. She doesn't have time to have breakfast during the week.



Yaya doesn't have a car, so she takes the bus to work each day.



When Yaya gets home, she takes a shower before going to bed. Some nights, she watches TV.

- 1. When does Yaya go to work?
- 2. What does Yaya do in the morning?
- 3. When does Yaya have breakfast?
- 4. How does Yaya get to work?
- 5. What does Yaya do when she gets home?
- D. Think about what you do on the weekends. Read each question, and write a sentence in response.
- 1. What do you always do on Friday?

3. What do you sometimes do on Saturday?

- 2. What do you usually do on Saturday?
- 4. What do you never do on Sunday?

ACTIVITY 3: FREQUENCY PHRASES









A. Study the chart.

| Using Frequency Phrases | | | | | |
|-------------------------|--|--|--|--|--|
| subject | verb | frequency phrases | | | |
| I / You / We / They | dance watch movies | every day every weekend | | | |
| She / He | dance s watch es movies | once a week once a month once in a while | | | |

B. Say how often you do each activity using a frequency phrase. Listen to examples 1 and 2.



study



exercise



cook dinner



eat breakfast



work



listen to music

ACTIVITY 4: LIVING IN SPACE







A. Listen to the story. B. Read the story aloud.



Where do you live? Do you have noisy neighbors? Or is it very quiet?



Frank De Winne and Bob Thirsk don't have any noisy neighbors. They live on the International Space Station.



They have to eat very carefully because the food floats. They usually eat with a spoon.



Bob says, "After every meal, we eat a tortilla. We put a lot of honey on the tortilla."




Sometimes they relax. They play cards. They watch TV.



One astronaut sings songs and makes music videos.



They usually sleep in a sleeping bag because they don't want to float. The sleeping bags are attached to the floor.



Once in a while, they take a shower. It is difficult to take a shower. The astronaut floats. The soap floats. The water floats.



Sometimes they look out the window. They see our beautiful earth. They see the sunrise every 90 minutes. Do you want to live in space?

PRACTICE PARTNER INSTRUCTIONS





- A. Help your practice partner review the vocabulary for this lesson in the back of this book. Make sure they understand the meaning of the vocabulary.
- B. Look at Activity 2D. Take turns asking each other questions about what you do on weekends. Use frequency words.
- C. Look at the chart in Activity 3. Now look at the pictures below. Take turns asking each other questions about how often you do each activity. Use a frequency phrase. Look at Activity 3B for more pictures.



go dancing



eat lunch



take a shower



watch TV



go to bed



go to a movie

EXPANSION ACTIVITIES: THE OTHER PRODIGAL









- 1. Learn the vocabulary: foolish, jealous, miserable, humbled
- 2. Listen. 3. Read aloud.



The story of the prodigal son says, "A . . . man had *two* sons." Both sons were lost.



The younger one was foolish and lost his inheritance. But he came home. His father gave him a party.



The older brother was angry. He did not go to the party.



His father came outside. He asked the older brother to come to the party.



He did not come in. He was jealous of his younger brother.



Later, the father said, "Your brother was lost. He was miserable. He came home. We are so happy to have him home."



He also said, "You have been faithful. Everything I have is yours."



The older brother was humbled. He chose to love his brother and welcome him home.

- 4. Learn the vocabulary: envy (envieth), treasured, cherished, overcome
- 5. Read aloud. Then listen.

"[**Envy** is] to desire something that belongs to another" (Guide to the Scriptures, "Envy," scriptures.ChurchofJesusChrist.org).

"Charity envieth not" (1 Corinthians 13:4; see also Moroni 7:45).

"The Lord . . . commanded . . . men . . . that they should not **envy**" (2 Nephi 26:32).

"No one of us is less **treasured** or **cherished** of God than another" (Jeffrey R. Holland, "The Other Prodigal," *Ensign*, May 2002, 64).

- 6. Ponder: What is envy? How do you **overcome** envy?
- 7. Write some ways you can **overcome** envy. _
- 8. Speak: Tell what you learned from this story.

ENGLISHCONNECT 2 LESSON 11: DAILY AND WEEKLY ROUTINES

CONVERSATION: WHAT DID YOU DO OVER THE WEEKEND?

| | 7 | 2 | 7 |
|-----|---|---|---|
| m | | ഗ | J |
| IJ) | | ď | ĺ |







| A. Listen. | B. Listen and repeat. | C. Write the missing word. | D. Read aloud. |
|------------|-----------------------|----------------------------|----------------|
|------------|-----------------------|----------------------------|----------------|

- 1. Hey, Lisa. What did you do _____?
- 2. Hey, Sara. I _____ shopping.
- 3. Oh, how was it? What _____ you buy?
- 4. It was great! I _____ some new shoes.
- 5. Oh, really? I actually just bought some shoes

____·

did a week ago yesterday went bought



ACTIVITY 2: REGULAR AND IRREGULAR PAST TENSE VERBS









A. Study the chart. B. Listen to and repeat each verb.

| Regular Past | Tense Verbs | Irregular Pas | t Tense Verbs |
|--------------|-----------------------|---------------|---------------|
| want | want ed [id] | go | went |
| need | need ed [id] | sleep | slept |
| invite | invit ed [id] | make | made |
| like | lik ed [t] | buy | bought |
| work | work ed [t] | read | read |
| watch | watch ed [t] | see | saw |
| shop | shopp ed [t] | eat | ate |
| exercise | exercis ed [d] | come | came |
| stay | stay ed [d] | say | said |
| study | studi ed [d] | leave | left |

| C. ' | Write the correct past tens | e form | of the ver | o given. | Read th | ne sentence | aloud. L | isten. |
|------|-----------------------------|--------|------------|----------|---------|-------------|----------|--------|
|------|-----------------------------|--------|------------|----------|---------|-------------|----------|--------|

| 1. Gloria ₋ | | some books yesterday |
|------------------------|-------|----------------------|
| | (buy) | j |

6. Nora _____ with her boyfriend last week. (exercise)

2. Mia _____ with her parents yesterday. (shop)

7. Roma ____ home at 9:00 this morning.

3. Don _____ his new nephew yesterday. (see)

8. Pablo _____ a book to his daughter yesterday. (read)

4. Marc _____ home early to be with his daughter. (come)

9. We _____ an outside movie last Friday. (watch)

5. Itzak _____ a vanilla cupcake. (want)

10. Gia _____ in the library until 11:00 last night. (study)

D. Read each sentence aloud. Restate the sentence in the past tense. Listen to sentences 1–8.



1. I cook rice and beans for dinner.



2. I watch a movie with friends.



3. I eat fruit for breakfast.



4. I stay at home on Friday.



5. I read the newspaper.



6. I visit my family.



7. I like the dessert.



8. I sleep until 9:00 a.m.

ACTIVITY 3: USING TIME PHRASES









A. Study the chart.

| Using Time Phrases | | | |
|---|--|--|--|
| At the beginning | At the end | | |
| Yesterday, The other day, Last Monday / Friday, Last week, Last weekend, A week ago, Last month, Last year, | the other day. last Monday / Friday. last week. last weekend. a week ago. last month. last year. | | |
| Examples: Yesterday, I went to a movie. Last week, I worked until 10:00 p.m. | Examples: I went to a movie <u>yesterday</u> . I worked until 10:00 p.m. <u>last week</u> . | | |

B. Place the sentences in order starting with what happened first.



- ___ Six months ago, I had surgery on my knee. ___ Two weeks ago, I had a doctor's appointment. ___ Last year, I injured my knee in a soccer game.
- ___ Last year, I injured my knee in a soccer game. ___ Last Saturday, I played in a soccer game.

2.



- Last year, I went to the beach with my cousins.We celebrated my cousin's birthday last month.
- Yesterday, I bought a cake for my cousins.
- ____ Last week, my cousins came to visit me.

C. Listen to 1–3. Write the letter of the pictures that show what the person did over the weekend.

| A. C. C. | 1. <u>C</u> ,, |
|-------------|----------------|
| D. F. F. F. | 2,, |
| G. H. | |

D. Write four or more sentences about the activities you did over the weekend and when you did them.



PRACTICE PARTNER INSTRUCTIONS



- A. Help your practice partner review the vocabulary for this lesson in the back of this book. Make sure they understand the meaning of the vocabulary.
- B. Look at the chart in Activity 2A. Help your partner review the past tense form of the verbs.
- C. Look at the sentences in Activity 2D. Help your practice partner make correct past tense sentences.
- D. Help your practice partner use the pictures and words below to make past tense sentences. Then look at the pictures in Activity 3C, and do the same.











play

- E. Take turns asking and answering the following questions. Use the past tense and a time phrase. Say as much as you can.
- 1. When was the last time you visited a friend?
- 2. When was the last time you cooked a meal?
- 3. When was the last time you saw a movie?
- 4. When was the last time you ate somewhere other than your house?
- 5. When was the last time you celebrated a holiday?
- 6. When was the last time you had fun with your family?
- 7. What did you do yesterday?

EXPANSION ACTIVITIES: JONAH LEARNS TO OBEY









1. Learn the vocabulary: repent, obey, sailing, throw, swallow, promise

Jonah 1-3

2. Listen.

3. Read aloud.



Jonah was a prophet of God. God told him to go to a city called Nineveh. The people there were wicked. God told Jonah to tell the people to repent.



Jonah did not obey God. He did not want to go to Nineveh. He did not want to tell the people to repent. He ran away and got on a ship.



God sent a bad storm. The wind blew hard. The men on the ship were afraid it would sink.



Jonah was sleeping. The captain of the ship woke him. He told Jonah to pray and ask God to help them.



The men wanted the storm to stop. Jonah told them to throw him into the water. He knew God sent the storm because of him



The men did not want to, but they threw Jonah into the water. The storm stopped.



God sent a big fish. The fish swallowed Jonah. Jonah was in the fish for three days. Jonah prayed to God and repented. He promised to obey God.



The fish put Jonah out on dry land. Again God told Jonah to go to Nineveh. He said to tell the people to repent. This time Jonah obeyed God.



Jonah went to Nineveh. He told the people to repent. They stopped being wicked. They fasted and prayed. God did not destroy Nineveh.

- 4. Learn the vocabulary: free, freedom, liberty, precious, obedient, whispering, believe, Atonement, saved, laws, ordinances
- 5. Read aloud. Then listen.

"Freedom and liberty are precious gifts that come to us when we are obedient to the laws of God and the whisperings of the Spirit" (James E. Faust, "Obedience: The Path to Freedom," Ensign, May 1999, 47).

"We **believe** that through the **Atonement** of Christ, all mankind may be **saved**, by **obedience** to the **laws** and **ordinances** of the Gospel" (Articles of Faith 1:3).

- 6. Ponder: What are the blessings of obeying God's commandments?
- 7. Write three ways that you can be more obedient. _
- 8. Speak: Tell the story of Jonah to someone. Talk about the importance of being obedient to God.

ENGLISHCONNECT 2

LESSON 12: PAST EXPERIENCES

CONVERSATION: WHAT DID YOU DO?









A. Listen. B. Listen and repeat. C. Write the missing word. D. Read aloud.

| 1. Hey, Lucas, where were you on Friday? | |
|--|--|
| didn't you come to the party? | |

2. Hi, Katya. I _____ to come, but I had to work.

_____ was it? _____ did you guys do?

3. It was fun. We _____ some games; then we

_____ a movie.

How played Why What didn't watched wanted



ACTIVITY 2: REGULAR AND IRREGULAR PAST TENSE VERBS







A. Study the chart. B. Listen and repeat each verb.

| Regular Past Tense Verbs | | Irregular Pas | t Tense Verbs |
|--------------------------|----------------------|---------------|---------------|
| text | text ed [id] | bring | brought |
| visit | visit ed [id] | write | wrote |
| help | help ed [t] | pay | paid |
| ask | ask ed [t] | hear | heard |
| cook | cook ed [t] | run | ran |
| talk | talk ed [t] | cut | cut |
| try | tri ed [d]] | tell | told |
| travel | travel ed [d] | ride | rode |
| call | call ed [d] | drive | drove |
| play | play ed [d] | take | took |

C. Listen to the questions. Answer the questions in past tense. Use the verb and words given.











bring water to work

visit my brother's family

talk to my sister

read emails

text my mom

D. Read the question. Write an answer in a complete sentence. Use the words given.

1. What did you do on Monday? (drive to work)

3. What did you do on Sunday? (call my family)

2. What did you do on Friday? (ride the bus)

4. What did you do last Saturday? (play with my nephew)

ACTIVITY 3: ASKING QUESTIONS







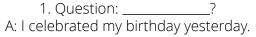


A. Study the chart.

| Common Past Tense Questions | | | |
|--|--------------------------|--|--|
| Questions | | Possible Answers | |
| How was | the party? the movie? | It was fun! It was terrible. | |
| Why didn't you go to the concert? What did you do over the weekend? | | She felt sick. I had to work. | |
| | | I went out with some friends. He stayed home and studied. | |

B. Read each answer. Then ask a question that matches that answer. Listen to the example questions.







2. Question: A: I needed new shoes.



3. Question: A: The concert was really strange.

C. Read each question. Write the answer in the past tense. Use the words given.



1. How was your trip?



2. What did you do Saturday night?



3. Why did you ride the bus today?

(have a lot of fun)



4. Why did you stay home on your birthday?

(pay bills)



5. What did you do last week?

(crash my car)



6. How was your meeting?

(feel sick)

(play in a tournament)

(is long and boring)

D. Write about the last time you tried something new. Listen to examples 1 and 2.

- · What did you do? · When did it happen? · Why did you do it? · How was the event or activity?

ACTIVITY 4: TEN AGAIN







A. Listen. B. Read aloud.



Yesterday was my wife's birthday. She turned 40 years old.



She said, "I want to be 10 again." So I planned a special day for her.



In the morning, we ate chocolate chip pancakes for breakfast.



Then we rode bikes to the park. We played on the swings.



We had hot dogs and fries for lunch.



In the afternoon, we watched a children's movie. After dinner, we ate ice cream.



At the end of the day, I said, "How do you like being 10 again?"



"This was fun," she said. "But I wanted my dress size to be 10 again."

PRACTICE PARTNER INSTRUCTIONS





- A. Help your practice partner review the vocabulary for this lesson in the back of this book. Make sure they understand the meaning of the vocabulary.
- B. Help your partner retell the story in Activity 4. What did they do in the morning? What did they eat for lunch? What did they do in the afternoon? What did they do after dinner? What did the wife want? Take turns talking about what you did on your last birthday.
- C. Help your partner talk about what each person did yesterday. Say something about each picture.

Rumi



Jiro



Raul



Maria



D. Look at the questions in Activity 2D. Take turns asking and answering the questions.









- 1. Learn the vocabulary: member, leader, plant, shocked, enemies, hope, unity
- 2. Listen. 3. Read aloud.



World War II was difficult. Germany fought against the Netherlands. After World War II, there was very little food for the people.



Dutch members of the Church in the Netherlands needed food for the winter. They planted potatoes.



Members of the Church in Germany had almost no food. They were about to die. They needed help.



The German Church leaders told the Dutch Church leaders, "Our people have no food. They are hungry."



The Dutch Church leaders wanted to give potatoes to the Germans. The Dutch members were shocked.



"How can we give our potatoes to our enemies?" they said. Their Church leaders said, "The German members are your brothers and sisters."



The Dutch members decided to give their potatoes to the Germans. The German members were very happy to get food.



They said, "Thank you for your love. With this food we can live. We now have hope for a better world."



The love of the Dutch members helped the German members to live. It also helped unify the members in Europe.

- 4. Learn the vocabulary: curse, hate, despitefully, persecute, contention, knit, unity
- 5. Read aloud. Then listen.

"Love your enemies, bless them that **curse** you, do good to them that **hate** you, and pray for them which despitefully use you, and persecute you" (Matthew 5:44).

"And [God] commanded them that there should be no **contention** one with another, but that they should . . . [have] their hearts **knit** together in **unity** and in love one towards another" (Mosiah 18:21).

- 6. Ponder: What do these two scriptures mean?
- 7. Write: Finish the sentences.

I can love my enemies by ____

I can have unity with others by ___

8. Speak: Tell the story to someone. Talk about how you can love your enemies.

ENGLISHCONNECT 2

LESSON 13: PAST EXPERIENCES

CONVERSATION: WHAT HAPPENED?









A. Listen. B. Listen and repeat. C. Write the missing word. D. Read aloud.

| 1. John, where | _ you yesterday? |
|---------------------------|-----------------------------------|
| 2. I went to my son's | at the university. |
| 3. Oh, really? wa | as it? |
| 4. It was great, Lili! It | back memories. I actually |
| graduated from that | same school 23 years ago. |
| 5. I graduated 20 | Wow! I can't believe |
| so long | |
| 6. Yeah. I remember | I graduated, my friends and I |
| a big party afte | erward. We all night |
| long. I so happ | by to be done with school. |
| 7. We any | thing like that when I graduated. |



How when years ago didn't do slept stayed up were brought it's been had graduated went was after graduation

E. Listen to questions 1-5. Answer aloud. Listen to the examples.

We had a family dinner, but _____ that I just _____

ACTIVITY 2: TIME PHRASES WITH "WHEN"









A. Study the chart.

home and .

| Time Phrases with <i>When</i> | | |
|--|--|--|
| At the beginning | At the end | |
| When I was 18 years old, When I got home, When I woke up, | when I was 18 years oldwhen I got homewhen I woke up. | |
| When I was 18 years old, I started my own business. When I got home, I called my mom. When I woke up, I felt sick. | I started my own business when I was 18 years old. I called my mom when I got home. I felt sick when I woke up. | |

B. Read each sentence. Then say the sentence with the time phrase at the end of the sentence. Listen.



When I was little, I had a dog.



When I got home, I started decorating for the holiday.



When I was 12 years old, I saw the ocean for the first time.



When I graduated from high school, my friends and I had a big party.



When I saw the accident, I called an ambulance.



When I got my first job, I started saving for a motorcycle.

C. This is Diana. Look at each picture, and finish the sentence. Use the words given and the past tense.

brush teeth walk to work put on uniform make bread take a bus text a friend



When Diana woke up,



When Diana was ready, ___



When Diana got to work, _



When Diana was at work, _



when she was done with work.



when she got home.

D. Look at the pictures. Answer each question aloud. Listen to the examples.

1. What type of pet did you have when you were a child?



have a cat

2. What did you do when you finished studying?



go on a date

3. What did you do when you got home?



fall asleep

E. Read the words. Write a sentence <u>in the past tense</u> using *when*, and say what happened.

| When | What Happened | Your Sentence |
|--|----------------------------|---|
| (be) late for work | my boss (be) angry with me | when I <u>was</u> late for work, my boss <u>was</u> angry with me. |
| (leave) work | (be) really tired | |
| (get) on the bus | (see) my friend, Sumi | |
| (get) off the bus (pick up) dinner at a restaurant | | |
| (be) done with dinner | (go) home | |
| (arrive) home | (take) dog for a walk | |

F. Listen. Then write what happened. Include one time phrase in each answer.

1.



ACTIVITY 3: GRANDFATHER'S GIFT







B. Read aloud. A. Listen.



One weekend when I was young, we visited my grandparents.



said, "Let's go to the park. Get shoes, he frowned. your shoes!"



After we ate dinner, Grandpa When Grandpa looked at my



My shoes were too big. They had holes



"Betty!" he said to my mom. "We're going to the store."



At the store, Grandpa chose a pair of brown shoes. "Try these," he said.



I put them on. They fit perfectly. They didn't have holes. But they were ugly. Grandpa smiled.



"These are good shoes," he said. I wore those ugly shoes every day.



Twenty years later, I saw an old photo of Grandpa. He was a young boy. "He doesn't have any shoes," I said.



Mom said, "Shoes were too expensive for his family. When he was young, he never had shoes "



"Oh," I said. "Remember my ugly brown shoes?" Mom smiled. "Yes. He wanted you to have good shoes."



I smiled, too. Grandpa bought me shoes because he loved me.

PRACTICE PARTNER INSTRUCTIONS





- A. Help your practice partner review the vocabulary for this lesson in the back of this book. Make sure they understand the meaning of the vocabulary.
- B. Help your practice partner retell the story in Activity 3 in his or her own words. Say something for each picture. Think of a time you received a special gift. Take turns talking about what happened.
- C. Look at the pictures in Activity 2C. Ask your practice partner questions about Diana's day. For example, when did Diana make bread? Help them make complete sentences that use when.
- D. Take turns asking and answering the following questions. Use when in the answer. Say as much as you can.
 - What did you do when you were on vacation?
 - · What food did you eat when you were a teenager? · How old were you when you learned how to drive?
 - When did you start your first job?

- When did you move out of your parents' home?
- What type of pet did you have when you were young?
- E. Choose one of these events. Tell about when that event happened in your life.
 - getting sick starting your first job getting hurt celebrating a holiday
- F. Think about someone in your family or a good friend. Talk about when that person got married.
 - · How old was he or she? · Where did he or she get married? · When and where was the celebration?

EXPANSION ACTIVITIES: TAVIAN'S MISSION









- 1. Learn the vocabulary: fence, gate, realize, locked, key, called to serve, mayor, curious, miracle, gospel
- 2. Listen.
- 3. Read aloud.



Tavian was born in Bulgaria. When he was 5 years old, he was adopted by a family in the U.S.



When he was 10, he had a dream. He saw people that looked like him. They stood behind a fence. They reached out to him. He saw a gate. The gate was locked. He realized, "I have the key!"



He wanted to go on a mission for the Church. He was called to serve in Bulgaria.



In Bulgaria, he served near his birthplace. One day, Tavian and his companion traveled by bus to a small town to teach a lesson.



They asked a man for directions. This man was the mayor of the town. They told the mayor that Tavian was born in the town.



The mayor asked, "What is your Bulgarian name?" Tavian told the man his name. The mayor said, "I know that family!"



They drove to the edge of the village. Many curious people followed them. The mayor knocked on the door.



A woman came to the door. The mayor asked the woman if she wanted to see her son. She came out. She gave Tavian a big hug. "It's a miracle!" she said.



He met 50 family members that day. They all stood in a circle around him. He told them about his life. He told them about the gospel of Jesus Christ. The gospel is the key.

- 4. Learn the vocabulary: way, truth, know, free, gospel
- 5. Read aloud. Then listen.

"Jesus saith unto him, I am the **way**, the **truth**, and the life: no man cometh unto the Father, but by me" (John 14:6).

"And ye shall **know** the **truth**, and the **truth** shall make you **free**" (John 8:32).

- 6. Ponder: How does truth make you free?
- 7. Write: Answer this question: How can the teachings of Jesus Christ bless your life?
- 8. Speak: Retell the story. Talk about a time you or someone you know shared the gospel of Jesus Christ with someone.

ENGLISHCONNECT 2

LESSON 14: SHOPPING FOR FOOD

CONVERSATION: HOW MUCH IS THAT?









A. Listen. B. Listen and repeat. C. Write the missing word. D. Read aloud.

1. Do you want to go to _____ with me?

2. We need to _____ some vegetables.

3. Yes. We also need eggs and ____ bread.

4. Let's _____ a list.

5. I'm planning to get _____, carrots, lettuce, and some _____.

6. I may buy _____ as well.

make the market fruit tomatoes meat a loaf of pick up



E. Choose the correct answer.

- 1. What do they need to buy?
 - a. milk
 - b. vegetables
 - c. cheese

- 2. What is not on their list?
 - a. butter
 - b. eggs
 - c. bread

- 3. Why do they make a list?
 - a. to relax
 - b. to forget
 - c. to remember

ACTIVITY 2: COUNT/NONCOUNT NOUNS







A. Study the chart.

| Count Nouns | | | | |
|-------------------------------------|--|--|--|--|
| l <u>can count</u> apples. | | | | |
| How many apples do you have? | | | | |
| I have seven apples. | | | | |
| | | | | |



Examples: orange, egg, banana, tomato, carrot, potato, nut, mango

Noncount Nouns

I cannot count flour. How **much** flour do you have? I have **some** flour.



Examples: sugar, lettuce, rice, meat, fish, soup, cereal, bread, cheese

B. Choose the correct answer.

- 1. How ___ eggs do you need?
 - b. much a. many
- 2. How ___ flour do you have? b. much a. many
- 3. How ___ soup do you want?
 - a. many b. much
- 4. How ___ tomatoes do you need?
 - a. many
- b. much
- 5. How ___ cereal do you want?
 - b. much a. many
- 6. How carrots does he have? a. many b. much
- 7. How __ bread do you have?
 - b. much a. many

C. Look at each picture. Ask **how many** or **how much** is needed. Listen to the examples.



bananas



tomatoes









carrots

soup





A. Study the chart.

B. Choose the correct quantity for the food. There may be more than one answer.



a cup of flour, a pound of flour, a kilo of flour



a pound of meat, a kilo of meat



a head of lettuce, two heads of lettuce



a liter of milk, a gallon of milk, a cup of milk



a pound of fish, a kilo of fish



a bunch of bananas



a loaf of bread, two loaves of bread



a box of cereal, a bowl of cereal



a bunch of carrots, a kilo of carrots

- 1. lettuce
 - a. a kilo of
 - b. a head of
 - c. a cup of
 - d. a pound of
- 2. milk
 - a. a gallon of
 - b. a head of
 - c. a cup of
 - d. a liter of
- 3. bananas
 - a. a box of
 - b. a gallon of
 - c. a loaf of
 - d. a bunch of

- 4. flour
 - a. a pound of
 - b. a cup of
 - c. a bunch of
 - d. a liter of
- 5. meat
 - a. a liter of
 - b. a pound of
 - c. a head of
 - c. a ricau o
 - d. a kilo of
- 6. cereal
 - a. a liter of
 - b. a bowl of
 - c. a head of
 - d. a box of
- C. Look at the pictures. Write how much of each item Margot needs. Use a complete sentence.

| Chacific |
|--|
| Specific |
| wo pounds of fish. dozen eggs. bunch of bananas. |
| |

Example:

1.

She needs three apples.



| _ | | | |
|----|--|--|--|
| ') | | | |

2

Λ



D. Listen to sentences 1–5. Use numbers to put the pictures in the correct order.











E. Listen and then answer the questions.



- 1. What did Paul buy at the market?
 - a. potatoes
 - b. bread
 - c. oranges
- 2. What did Sarah buy at the market?
 - a. rice
 - b. cheese
 - c. pickles

- 3. When did Paul go to the market?
 - a. this afternoon
 - b. last night
 - c. yesterday morning
- 4. When did Sarah go to the market?
 - a. this morning
 - b. yesterday afternoon
 - c. last night

ACTIVITY 4: TWO WAYS TO ASK THE SAME QUESTION





A. Listen to questions 1–8. Then read aloud.

1. How much are these potatoes? 2. How much do these potatoes cost? 3. How much is this cheese? 4. How much does this cheese cost? 7. How much is this milk? 8. How much does this milk cost?

B. Write the missing word(s).

| 1. How r | much | this rice | e? |
|----------|-----------|---------------|--------------|
| How r | nuch | this rice | e? |
| It | 3 dollars | s a pound | |
| 2. How r | nuch | _ these b | ananas? |
| How r | nuch | _ these b | ananas cost? |
| They_ | 2 dc | ollars a kilo |). |





- 3. How much ____ these eggs?

 How much ____ these eggs ____?

 They ___ 2 dollars a dozen.
- 4. How much ____ that lettuce?

 How much ____ that lettuce cost?

 It ____ a dollar a head.

PRACTICE PARTNER INSTRUCTIONS





- A. Help your practice partner review the vocabulary for this lesson in the back of this book. Make sure they understand the meaning of the vocabulary.
- B. Look at the pictures in Activity 2C. Practice asking questions about the pictures. Then look at the pictures in Activity 3A. Take turns asking each other questions about the cost of each item. Look at Activity 4B for example questions and answers.
- C. Look at the pictures in Activity 3D. Ask your partner to teach you how to make ramen. Help them say as much as they can.
- D. Find a local grocery store advertisment. Take turns asking each other questions about the cost of each item.
- E. Take turns asking each other about the things you usually buy at the market. Ask, "When do you usually go? What do you usually buy? How much of each item do you buy? How much does each item cost?"
- F. Take turns asking and answering questions about your favorite meal. What do you need to buy? How much of each item do you need? How much does each item cost? How do you make it?

EXPANSION ACTIVITIES: IT'S NOT OURS









- 1. Learn the vocabulary: sacrifice, preparation
- 2. Listen.
- 3. Read aloud.



Branch President Ruben Dario Pacheo of Venezuela and his family wanted to go to the temple. After much sacrifice and spiritual preparation, his family raised enough money to go to the temple.



President Pacheo sent his daughter to the bank to get 500 U.S. dollars.

He said, "My wife took the envelope with the money and put it away. She didn't count the money.



"The night before leaving, we counted the money. The bank had given us \$4,065!

"The bank had made a mistake of over \$3,500! I had never seen so much money in my life!



"Some friends tried to persuade us to use the. money for our trip to the United States. "I said, 'We cannot keep this money because it is not ours.



"The purpose of our trip to the temple is to make covenants with the Lord. What good will they do if we are dishonest?" "We returned the money to the bank. They had noticed that they had lost the money. But they didn't know who had it.

THE CHURCH OF JESUS CHRIST OF LATTER-DAY SAINTS

"Some bank clerks asked me, 'Why did you give the money back? Nobody knew that you had that money." "My only answer was: Because I am a member of The Church of Jesus Christ of Latter-day Saints."

- 4. Learn the vocabulary: honest, bear false witness, dishonesty
- 5. Read aloud. Then listen.

"We believe in being **honest**" (Articles of Faith 1:13).

"Thou shalt not steal. Thou shalt not **bear false**witness against thy neighbour"
(Exodus 20:15–16).

"And let every man deal **honestly**, and be alike among this people, and receive alike, that ye may be one, even as I have commanded you" (Doctrine and Covenants 51:9).

- 6. Ponder: Is there really any difference between **dishonesty** involving a large amount of money or only a small amount of money?
- 7. Write about a time you chose to be honest.
- 8. Speak: Tell about a time you chose to be honest.

ENGLISHCONNECT 2

LESSON 15: MONEY AND SHOPPING

CONVERSATION: DO YOU HAVE ANYTHING CHEAPER?







A. Listen. B. Listen and repeat. C. Write the missing word. D. Read aloud.

- 1. Hi, I'm looking for a ______.
- 2. Do you know what _____ you want?
- 3. I want one that's _____ and has a lot of memory.
- 4. Well, let's see. The M33 is more compact than the Z44, but it's more ______.
- 5. How _____ is it?
- 6. On sale, it's \$500. That's a pretty good ______.
- 7. Oh! I can't afford that. I guess I'll have to go with the _____ one.



compact much kind cheaper deal expensive smartphone

E. Choose the correct answer.

- 1. What is the man shopping for?
 - a. a car
 - b. a computer
 - c. a phone

- 2. Which one does he buy?
 - a. the more expensive one
 - b. the cheaper one
 - c. He doesn't buy one.

ACTIVITY 2: USING ADJECTIVES TO COMPARE









A. Study the chart.

| Using Adjectives to Compare | | | |
|-----------------------------|--|--|--|
| 1-Syllable | cheap → cheap er than | Used cars are cheap er than new ones. | |
| Adjectives | *dressy → dressi er than | High heels are dress ier than tennis shoes. | |
| | **good → better than | That chair is better than this one. | |
| Longer | expensive → more/less expensive than | This smartphone is less expensive than that one. | |
| Adjectives | affordable → more/less affordable than | A book is more affordable than a TV. | |
| | compact → more/less compact than | A phone is more compact than a tablet. | |
| | high-tech → more/less high-tech than | This camera is less high-tech than that camera. | |

*Note: Two-syllable adjectives that end in \mathbf{y} follow the rule for one-syllable adjectives: dressy \rightarrow dress**ier**. (The \mathbf{y} changes to an \mathbf{i} .)

Note: **good → **better** and **bad** → **worse** are exceptions.

B. Listen to examples 1–8, and repeat.











2









C. Read the sentences. Choose the correct answer.



- 1. Brazil is bigger than Colombia.
 - a. true
 - b. false
- 2. Kiwi are smaller than pineapple.
 - a. true
 - b. false

- 3. Vegetables are sweeter than fruit.
 - a. true
 - b. false
- 4. Jeans are dressier than suits.
 - a. true
 - b. false

D. Look at the pictures. Read the sentences. Write the missing words. Use the word given.

- 1. The shirt on the left is _____ the shirt on the right. (tight)
- 2. The shirt on the right is _____ the shirt on the left. (loose)
- 3. The shirt on the left is _____ _ __ ___ ___ the shirt on the right. (comfortable)









- 5. The black sewing machine is _____ the white one. (modern)

E. Listen to questions 1–5. Answer the questions aloud.



















A. Listen. B. Read aloud.



A king of India loved to play chess. One day he asked a wise man to play.



"What is the prize for winning?" asked the man. "What do you want?" asked the king.



The man said, "I want one grain of rice on the first chess square. Then double the rice on every square after that." "Agreed," said the king.



The king lost the game. He got a bag of rice. He put one grain on the first square. Two on the next square.



Then four, eight, sixteen, thirty-two. The king thought, "Oh, no! On the twentieth square, I will need one million grains of rice!"



The table was covered with rice. "Stop!" he said. He was worried.



The price was too expensive. The palace would be full of rice.



India would be covered with rice. The king said, "I do not have that much rice." The man said, "You do not have to pay me right now."



"Just give free rice in the temple every day until the debt is paid," he said. Because of this, if you go to the Krishna temple today, you get free rice.

PRACTICE PARTNER INSTRUCTIONS





- A. Help your practice partner review the vocabulary for this lesson in the back of this book. Make sure they understand the meaning of the vocabulary.
- B. Have your partner retell the story in Activity 3. Ask questions: "What game did the king play? Who won the game? What was the prize for winning? Why was the king worried?"
- C. Look at the pictures. Take turns making sentences using (**adjective**) + *than* to compare. Say as much as you can.























- 1. Learn the vocabulary: shiny, tricks, special, idea, ruined, tools, outside
- 2. Listen.
- 3. Read aloud.



On my last birthday, Mom and Dad gave me a shiny new bike. I did lots of cool tricks on the bike. And it was faster than my friends' bikes.



But a month later, my friend Evan got a new red bike. It was beautiful. It was faster than my bike.



Then everyone got red bikes. Now my bike wasn't special anymore.



I had an idea. I told Mom and Dad, "I can paint my bike." They said, "Don't do it."



I didn't listen. I painted my bike. But the red paint came off. It looked ugly. I thought, "My bike is ruined!"



I asked Mom and Dad for help. They weren't mad. Dad said, "People make mistakes. There is always a way to fix them."



He gave me some tools. He said, "It will be a lot of hard work. But you can make it shiny again."



It took a long time. I saw my friends outside. I wanted to play with them. But I needed to work on my bike.



At last, the red paint started to come off. Soon, my bike was just about perfect. Dad helped me so much.

- 4. Learn the vocabulary: scarlet, suffered, repent, converted, heal, apply
- 5. Read aloud. Then listen. *"Though your sins be as scarlet, they shall be as white as snow"* (Isaiah 1:18).

"For behold, I, God, have **suffered** these things for all, that they might not **suffer** if they would **repent**" (Doctrine and Covenants 19:16).

"Return unto me, and **repent** of your sins, and be **converted**, that I may **heal** you" (3 Nephi 9:13).

- 6. Ponder: How does the story about the shiny bike **apply** to your life? How do the scriptures **apply** to your life?
- 7. Write: Find a scripture on repentance. Write it.
- 8. Speak: Say your scripture to someone. Say how the story "The Shiny Bike" applies to your life.

ENGLISHCONNECT 2

LESSON 16: IN THE COMMUNITY

CONVERSATION: DO YOU KNOW WHERE THE MOVIE THEATER IS?

| | ч | 7 | 5 |
|---|----|---|---|
| n | ١١ | ц | ລ |
| U | IJ | F | y |





A. Listen. B. Listen and repeat. C. Write the missing word. D. Read aloud.

| 1. Hey, Adam, do you know where the |
|--|
| is? |
| 2. Yes, I just went there yesterday. It's the large building |
| the park and the It's |
| the street from the bank. |
| 3. Hmm. I don't know where that is. Is it |
| the river? |
| 4. No. Do you know where the art is? |
| Yes, I do. |
| 5. Well, the movie theater is the art |
| museum |



park mall where close to museum movie theater down across from between

E. Choose the correct answer.

You're welcome, Chieko.

- 1. What is Chieko looking for?
 - a. the park
 - b. the movie theater

6. Oh! OK. I know _____ it is. Thank you, Adam!

- 2. Is it close to the art museum?
 - a. yes
 - b. no

- 3. Is it across from the mall?
 - a. yes
 - b. no

ACTIVITY 2: ASKING QUESTIONS ABOUT LOCATION







A. Study the examples. Listen to questions 1–3 and repeat.

Asking questions about location in three ways:

- 1. Where is the store?
- 2. Do you know where the store is?
- 3. How do I get to the store?



B. Ask the question that goes with the letter given. Ask about the place in the picture. Listen to answers 1–8.

 $A = Where is the ____?$

B = Do you know where the _____ is?

C = How do I get to the _____?



Example

C: How do I get to the park?

A: Where is the park?

Example: C, A









1. B 2. A

3.B 4.C

5. A 6. B

7. C 8. A

ACTIVITY 3: DESCRIBING LOCATIONS










A. Read the sentence aloud. Then listen.

Picture A STORE CINEMA



- 1. The school is **close to** the church.
- 2. The cafe is **down the street from** the church.
- 3. The store is **between** the cafe and the school.
- 4. The cafe is **next to** the store.

- 5. The cafe is **in front of** the brown house.
- 6. The blue and purple house is **behind** the red house.

B. Listen to each question. Look at the picture. Use the word given to write the answer in a complete sentence.

| | Picture A E | Example: The cafe is | down the street from | the cinema. | |
|-----------|--------------|----------------------|----------------------|---------------------|--|
| Picture A | A | cinema | Picture B | | |
| 1 | | | 3 | | |
| S | tore | | caf | e | |
| 2. | | | 4. | | |
| C | afe / school | | pur | rple and blue house | |

C. Listen to sentences 1–5. Choose the correct place on the city map.



- a. church b. park
- a. library
- b. grocery store
- c. restaurant d. school
- c. school d. hospital
- a. school
- b. park
- c. store
- d. apartment building d. hospital
- a. library
- b. bank
- c. grocery store
- a. restaurant
- b. apartment building
- c. park
- d. bank
- D. Look at the city map. Read the directions to a place. Decide if the directions are correct or incorrect.
- 1. From the airport to the restaurant Go north on Third Street. Turn left. Go straight for two blocks. It's on the right and across from the church.
 - a. correct
 - b. incorrect

- 2. From the church to the hospital Go straight on First Street. Turn right on Second Street. Go one block. It's on the left, across from the store.
 - a. correct
 - b. incorrect

- 3. From the library to the apartments Go south on Second Street. Turn right on Fourth Street. Go two blocks. It's on the right, next to the grocery store.
 - a. correct
 - b. incorrect

E. Look at the city map. Start at the church. Write directions to the store.

ACTIVITY 4: I NEVER GOT LOST







A. Listen. B. Read aloud.



When I was a university student, I went to China to study. At the train station, I sat near an older woman. There were so many trains. I felt lost.



I showed the woman my ticket. "Do you know where my train is?" I asked. She said, "It's around the corner."



A man came by. He looked at my ticket. He said, "Hurry! That train is leaving soon." We ran far away from the woman.



He pointed to my train. I got on the train. But I didn't know when to get off.



I showed my ticket to another man. He talked to the people next to him. He said, "Is anyone getting off at this city?"



The girl in front of him said, "I am." She stood close to me. The door opened. We got off the train.



The girl found a taxi. She asked the driver, "Do you know where this hotel is?" He nodded. We got in the taxi together.



The hotel was next to a museum. We went inside together. She said, "Do you know where the university students are?"



The man pointed to the hotel restaurant. We walked across the lobby to the restaurant. There was my teacher! Thanks to my Chinese friends, I never got lost.

PRACTICE PARTNER INSTRUCTIONS





- A. Help your practice partner review the vocabulary for this lesson in the back of this book. Make sure they understand the meaning of the vocabulary.
- B. Look at the city map in Activity 3. Take turns asking for directions and giving directions to places on the map. Use examples 1–3. Then make your own questions.
 - 1. You are at the park. Ask: "How do I get to the airport?" Ask: "How do I get to the store?"
- 2. You are at the restaurant.
- 3. You are at the apartment building. Ask: "How do I get to the bank?"
- C. Help your practice partner read the situation and give directions.

Situation 1:

You have a new neighbor. Her daughter fell and hurt her arm. Tell your new neighbor how to get to the hospital from your house or apartment.

Situation 2:

Your friend is coming to visit you. He is at the train station or airport. Give simple directions to your home from the nearest train station or airport.

- D. Help your practice partner retell the story in Activity 4. Ask questions about the story. "Where did the young woman go? Why? How many people helped her? Did she get lost? Why or why not? Have you ever been lost? Have you ever asked someone for directions? What happened?"
- E. Find or draw a map of your town. Take turns giving each other directions to places on the map.









- 1. Learn the vocabulary: pastor, drive, give a ride, knocked, stranger
- 2. Listen. 3. Read aloud.



Rodrigo was driving home. He saw a man on the side of the road. The man looked sad. A pair of boots was next to him.



Rodrigo thought, "My wife is waiting. Don't stop." He looked back at the man. Then he turned around. "Is everything OK?" he asked the man.



"My feet hurt," said the man. "I've been walking for 500 miles." "Why don't you wear your boots?" asked Rodrigo.



"My shoes were worn out so I stopped at a church. The pastor washed my feet. His wife gave me these boots. I started walking again, but my feet hurt too much."



"Where are you going?" asked Rodrigo. "To see my brother in Provo, Utah."



"That's 150 miles away!" said Rodrigo. Rodrigo thought of his wife. Then he said, "I will drive you."



Rodrigo and the man talked. They laughed. Rodrigo drove his new friend to a small house.



His friend knocked on the door. Another man came out. The man cried when he saw his brother. Rodrigo cried too.



"I love this man," Rodrigo told his wife. "This morning we were strangers. Tonight we are brothers." "I'm glad you gave him a ride," said his wife.

- 4. Learn the vocabulary: forgetful, entertain, unaware, hunger, thirsty, ye = you
- 5. Read aloud. Then listen. "Be not **forgetful** to **entertain** strangers: for thereby some have **entertained** angels **unawares**" (Hebrews 13:2).

"For I was an **hungred**, and **ye** gave me meat: I was **thirsty**, and **ye** gave me drink: I was a stranger, and **ye** took me in" (Matthew 25:35).

"There are no strangers here, only friends you haven't met yet."
—William Butler Yeats

- 6. Ponder: What do the scriptures and quote mean?
- 7. Write: Finish this sentence: A stranger is _
- 8. Speak: Tell about a time when you helped someone or when someone helped you.

LESSON 17: IN THE COMMUNITY

CONVERSATION: WHEN IS THE PARTY?








A. Listen. B. Listen and repeat. C. Write the missing word. D. Read aloud.

| 1. Hey, Steve, are you to come to Emily's birthday |
|--|
| on Saturday? |
| 2. Nobody told me about it. Where is it? |
| 3. It be at Christin's house at 7:00. It's a |
| so don't say anything to Emily. |
| 4. Oh, OK! Do you think it will be all right if I |
| Adam to come too? |
| 5. Actually, I talked to him yesterday. He's already |
| on it. |
| 6. Should I anything? |
| 7. I'm bring a salad. Could you bring some |
| ? |
| Sure! |

8. Great! Well, I have to get going. _____ see you on



could at I'll surprise will
going to be invite going
party bring salad He'll drinks
going to planning

E. Choose the correct answer.

Saturday.

- 1. Who is the party for?
 - a. Angela
 - b. Christin
 - c. Emily

- 2. Where is the party?
 - a. Angela's house
 - b. Christin's house
 - c. Emily's house
- 3. Will Steve invite Adam?
 - a. Yes, Angela told him to.
 - b. No, Adam is already coming.
 - c. No, Adam is not invited.

ACTIVITY 2: TALKING ABOUT THE FUTURE





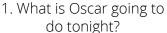


A. Study the chart. B. Listen to sentences 1–10, and repeat.

| Talking about the Future | | | |
|---|--|---|--|
| subject | will + base form of verb | time phrase | |
| I We / You They He / She It | will study will relax will go to the store will visit friends will be | after school. after work. tomorrow. next week. on Friday. | |
| subject | be going to + base form of verb | time phrase | |
| I We / You They He / She It | am going to study are going to relax are going to go to the store is going to visit friends is going to be | after school. after work. tomorrow. next week. on Friday. | |

C. Listen to each conversation. Then read the question, and answer aloud.







2. What will Li Na and Botan do next weekend?



3. What will Jin do tomorrow night? 4. What time will the concert start?

D. Pretend these are your schedules.

Listen to questions 1–3. Answer aloud. Use the future tense.

| Tuesday |
|---------------------------|
| 9:00 presentation at work |
| 1:00 lunch with Sergio |
| 4:00 doctor appointment |

Listen to questions 4–6. Answer aloud. Use the future tense.

| Friday |
|-----------------------------|
| 10:30 meet with Sandra |
| 2:00 pick up order for work |
| 6:30 eat dinner with Paola |

ACTIVITY 3: TALKING ABOUT FUTURE EVENTS









A. Study the chart.

| Talking about Future Events | | | |
|-----------------------------|-------------------------|-------------------|--|
| Present | Future | | |
| There is | There will be | a play next week. | |
| lt is | It will be | at the theater. | |
| lt' s | It's going to be | great! | |

Note: Sometimes we use time phrases (like *next week*) to talk about the future, but we use a present tense verb.

The festival **is** today.

The festival **is next week**.

B. Use the words to write a correct sentence. Say the sentence aloud. Listen to the correct answer.

1. a movie / There / in the park / will be

3. cold / going to be / It's

2. on Saturday / is / There / a concert.

4. is / at 7:00 tomorrow / It

C. Look at the schedule for October. Tell another person about each event.

Talk about **what** it is, **when** it will be, and **where** it is going to be. Listen to examples 1–4.

| OCTOBER | | | |
|---|--|---|--|
| Friday, October 1 | Saturday, October 9 | Friday, October 15 | Saturday, October 23 |
| What: Piano Concert Time: 7:00 p.m. Place: Brown Concert Hall | What: Soccer Game Time: 2:00 p.m. Place: Wells Field | What: Country Dance Time: 8:00 p.m. Place: The Party Barn | What: Service Project Time: 10:00 a.m. Place: Rosa's house |

D. Read Moira's schedule for next week. Finish the sentences. Use the words given.

| Weekly Plan | | | | | |
|-------------|-----|-------------------|--|--|--|
| | | cancer fundraiser | | | |
| | MON | -All day | | | |
| | | Study group | | | |
| | UE | -4:00 p.m. | | | |
| | | Carl's graduation | | | |
| | VED | -6:00 p.m. | | | |
| | | Biology test | | | |
| | ΉU | -10:00 a.m. | | | |
| | | camping at Lake | | | |
| | FRI | Lorraine | | | |
| | | camping at Lake | | | |
| | SAT | Lorraine | | | |
| | | Family dinner | | | |
| | SUN | -7:00 p.m. | | | |

| Examp | ما |
|-------|----|
| | ľ |

On Tuesday, she is going to study with a group of classmates at 4:00 p.m. (be going to)

1. On Sunday, _______.

(will)

(will)

3. On Saturday _____
(be going to)

E. Say what she will do on the days given. Listen to examples 1–3.

1. Monday

2. Wednesday

3. Friday

F. Think of an event that you would like to go to someday. Write about the event.

- When will the event be?
- Where will it be?
- Who will go with you?
- What will you do there?



_____ on Thursday.

Example: I will go to a choir concert in December. It's going to be on the 8th. It will be at the university in my town. There will be Christmas music. I will invite my sister because she loves Christmas music.

PRACTICE PARTNER INSTRUCTIONS





- A. Help your practice partner review the vocabulary for this lesson in the back of this book. Make sure they understand the meaning of the vocabulary.
- B. Take turns asking and answering questions about next week's or next month's schedule. What will you do next Monday? Sunday? Tell your practice partner four things you will do next month.
- C. Look at the flyers below. Take turns asking and answering questions. What day or days will the event take place? What time will it start? How much does it cost to go? When will the tickets go on sale? Which event would you like to go to? Who will you invite? Why? What will you do at the event?

Children's Home Holiday Fundraiser

Join us for a fun evening of great food and entertainment. Friday, Dec. 14, 6:00–10:00 p.m. At Hometown Grill Tickets: \$25 Tickets go on sale November 1st.

Lincoln County Fair

Friday 12 noon–9 p.m.
Saturday 11 a.m.–8 p.m.
Rides and games
Food
Music and dance
Animal exhibitions
Free admission

Independent Film Festival

Come view new films from local directors and producers.
Sept. 9–10
7 p.m.–9 p.m.
Location: North Theater
Entry: \$10

D. Plan a birthday party for someone. Who will the party be for? When will the party be? What day? What time? Where will the party be? Who will you invite? What will you do at the party?









- 1. Learn the vocabulary: be accepted, illegal drugs, embarrass, refuse, guilty, expelled
- 2. Listen. 3. Read aloud.



John and his friend Matt were accepted to study at a university in Japan. They were thrilled.



When they arrived in Japan, Matt was invited to a party.



He asked John to come with him. "Where will the party be?" asked John. "On the roof of a hotel," said Matt.



"Who will be there?" asked John. "Other international students," said Matt. "It will be fun."



John and Matt went to the party. It was fun at first. But then people started drinking more.



Then the party host brought out some illegal drugs. John felt very uncomfortable. He said, "Matt, we should leave."



Matt said, "I don't want to leave. We don't have to use the drugs. We'll just pass it to the next person."



John knew what was happening wasn't right. He said, "I'm going to leave. You should come with me."



Matt refused. He stayed at the party. After John left, the police came to the party.



The people threw the drugs off the roof. The police tested the people at the party. Those who touched the drugs were guilty.



Matt was expelled from the university and sent home. John stayed in Japan and went to the university.



He became a successful businessman. He later returned to Japan to teach at a Japanese university.

- 4. Learn the vocabulary: choose (choice), liberty, mediator, captivity, course of action, consequences
- 5. Read aloud. Then listen. "Wherefore, men . . . are free to **choose liberty** and eternal life, through the great **Mediator** of all men, or to **choose captivity** and death" (2 Nephi 2:27).

"Choose you this day whom ye will serve; . . . but as for me and my house, we will serve the Lord" (Joshua 24:15).

"While you are free to **choose** your **course of action**, you are not free to **choose** the **consequences**" (For the Strength of Youth [booklet, 2011], 2).

- 6. Ponder: What do you want for your life? What choices will help you get what you want?
- 7. Write three consequences of bad choices and three consequences of good choices. _
- 8. Speak: Tell the story to someone. Talk about how choices affect consequences.

ENGLISHCONNECT 2

LESSON 18: HOLIDAYS

CONVERSATION: WHAT ARE YOU GOING TO DO ON NEW YEAR'S EVE?







A. Listen. B. Listen and repeat. C. Write the missing word. D. Read aloud.

- 1. Hey, Dave, what are you _____ do on New Year's _____?
- 2. I will _____ watch the fireworks and _____ time with my family.
- 3. That like fun.
- 4. What about you? Do you have any _____
- 5. I'm not sure yet—I _____ probably go to a party or something.

going to probably Eve sounds will plans spend fireworks







ACTIVITY 2: THE FUTURE TENSE

A. Study the chart. B. Listen and repeat sentences 1–6.

| Using <i>Probably</i> to Talk about the Future | | | | | |
|---|--|--|--|--|--|
| Using <i>probably</i> with <i>will</i> will + probably + base form of verb | Using <i>probably</i> with <i>be going to</i> be + probably + <i>going to</i> + base form of the verb | | | | |
| will probably go to the dance.* | I am probably going to go to the dance. | | | | |
| She probably won't go to the dance. | She is probably not going to go to the dance. | | | | |
| There will probably be a parade on New Year's Day. | lt's probably <i>going to</i> snow tonight. | | | | |
| | | | | | |

*This means that the speaker thinks he will go to the dance, but he is not completely sure.

C. Listen. Choose the picture that matches what the person will probably do.











5a.









b.l

















D. Study the chart. Then listen to sentences 1–4, and repeat.

- E. Listen to the conversation. Read the questions. Write your answers in a complete sentence.
- 1. What does Alan usually do on New Year's Eve?
- 2. Will he do the same thing this year? Why or why not?
- 3. Will Alan go to Jennifer's party?



ACTIVITY 3: USING FREQUENCY WORDS

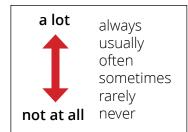








A. Study the chart.



| Using Frequency Words | | | | | | | |
|-----------------------|------------------------------|---|------------------|--|--|--|--|
| subject | frequency word | verb | special occasion | | | | |
| I / You / We / They | always usually often | go out to eat relax visit family | on Christmas. | | | | |
| She / He | sometimes rarely never | go es out to eat relax es visit s family | | | | | |

B. Listen to the questions. Answer aloud using a frequency word. Listen to the answers.



2.





C. Read the questions. Write how often you do the activities.

- 1. How often do you watch fireworks on New Year's Eve?
- 2. How often do you go to church on Easter?
- 3. How often do you go out to dinner on Christmas?
- 4. How often do you go dancing on your birthday?
- 5. What is your favorite holiday? Why? What do you usually do? Who do you usually spend it with?

ACTIVITY 4: DIWALI









A. Listen. B. Read aloud.



My name is Deepika. I live in India. My favorite holiday is Diwali, the festival of light. It's my favorite because my name means "light." We usually celebrate for 5 days.



On the first day of Diwali, we always clean our homes. We usually go shopping. We buy new clothes, gold, and new utensils. At night children light firecrackers.



On the second day, we decorate our floors with Rangoli. Rangoli are colorful designs made with sand.



On the third day, families gather together to celebrate. We light the lamps, and we pray.



Then all of my neighbors gather in the street and we share a delicious feast



Diwali is a Hindu feast, but even my non-Hindu neighbors come to the feast. We all share food.



On the fourth day, we visit our friends and family. Sometimes we exchange gifts.



On the fifth day, brothers visit their married sisters. The sisters prepare special sweets for their brothers. I love this holiday.

| C. Put the sentences in the correct order. | D. Listen to sentences 1–4. Write what you hear. |
|--|--|
| All of my neighbors gather together. | 1 |
| We light the lamps, and we pray We always clean our homes. | 2 |
| We always clean our floors with Rangoli. | 2 |
| We buy new clothes, gold, and new utensils. | J |
| Sisters prepare sweets for their brothers. | 4 |

PRACTICE PARTNER INSTRUCTIONS





- A. Help your practice partner review the vocabulary for this lesson in the back of this book. Make sure they understand the meaning of the vocabulary.
 - Help your partner retell the story in Activity 4. What is Diwali? What do they usually do on each day?
- B. Take turns saying what you *usually* do on New Year's Eve, Christmas, Independence Day or your national holiday, and Easter. Then say one thing that you will *probably* do and one thing that you *probably won't* do.

Example 1: What do you **usually** do on <u>Easter</u>? I **usually** have a big dinner with my family on Easter.

Example 2: What will you do on <u>Easter</u>?
I'**II probably** go to church with my family on Easter.
I **probably won't** go shopping on Easter.

C. Think about the next important holiday coming up in your country. Take turns talking about your plans. Who will you spend it with? Where will you be? What activities will you do?

Now talk about your favorite holiday. What do you usually do on your favorite holiday? Are there things that you never do on this holiday? Why is it your favorite? Say as much as you can.

EXPANSION ACTIVITIES: SILENT NIGHT









- 1. Learn the vocabulary: silent soldier, trench, unoffical, truce, no man's land, mortal enemies
- 2. Listen.
- 3. Read aloud.



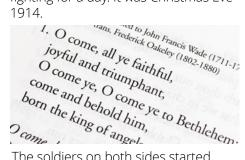
During World War I, 100,000 German and British soldiers decided to stop fighting for a day. It was Christmas Eve 1914.



They had been fighting for five months in trenches. On that night, there were no guns fired. It was silent. It was an unofficial truce.



German soldiers decorated their trenches with Christmas trees and candles.



The soldiers on both sides started singing Christmas songs. They took turns singing. They sang in their own languages.



The next morning, Christmas Day, the truce continued. Many soldiers came out of the trenches. They walked across "no-man's-land"



They shook hands with each other. They said "Merry Christmas" to each other.



They gave each other small gifts of food, buttons, and hats. Some even played soccer with each other.



When Christmas Day ended, the soldiers went back to their trenches and started fighting again.



A German soldier wrote, "How strange it was. . . . Christmas, the celebration of Love, managed to bring mortal enemies together as friends for a time."

- 4. Learn the vocabulary: meekness, peace, counsellor, mighty, everlasting, earnestly, seek, source
- 5. Read aloud. Then listen.

"And his name shall be called Wonderful, Counsellor, The mighty God, The **everlasting** Father, The Prince of **Peace**" (Isaiah 9:6).

"Learn of me, and listen to my words; walk in the **meekness** of my Spirit, and you shall have **peace** in me" (Doctrine and Covenants 19:23).

> "Peace can come to all who earnestly seek the Prince of Peace" (Russell M. Nelson, "Jesus the Christ—Our Prince of Peace" [First Presidency Christmas devotional, Dec. 8, 2013], ChurchoflesusChrist.org).

- 6. Ponder: How is Jesus Christ the source of peace? How do you find peace in your life?
- 7. Write ways that you can find peace in your life. _
- 8. Speak: Tell the story to someone. Talk about how Jesus Christ is the source of peace.

ENGLISHCONNECT 2

LESSON 19: GOING ON VACATION

CONVERSATION: WHERE ARE YOU GOING ON VACATION?







A. Listen. B. Listen and repeat. C. Write the missing word. D. Read aloud.

- 1. Hey, Diego, are you going to _____ a vacation this year?
- 2. Yes, we go on vacation every year. I will ______ in July. I am very excited.
- 3. So, where _____ you go this year?
- 4. I'm _____ camping with my family in the _____
- 5. That sounds like fun! _____ will you ____ there?
- 6. We are going ____ and fish during the day. At night, we will just _____ and enjoy the _____.
- 7. Well, I hope you _____ a great time!



Where do unwind will have What will to go leave going scenery to hike fish take mountains country

E. Listen to questions 1–3. Answer aloud in complete sentences. Listen to the answers.

ACTIVITY 2: CONTRACTIONS WITH THE FUTURE









A. Study the chart. Then listen and repeat examples 1–10.



| Contractions | | ns | Be Going To |
|---|---------|----------------------------|---|
| 1 | am | ľm | I'm going to visit Paris. |
| you we they | are | you're we're they're | You're going to love Hawaii. We're going to try new food. They're going to travel by train. |
| he she it | is | he's she's it's | He's going camping with friends. She's going to explore a park. It's going to be fun! |
| | | | Will |
| I / you / we / they / he / will→ 'll she / it | | will→ ′ll | I'll visit Paris. We'll try new food. It'll be fun! |
| Note: To mak | e a cor | traction wi | th a person's name: Jana is → Jana's |

B. Look at the pictures. Say where the person is going. Say what they'll do. Listen to the examples.





Sam





Katya beach

relax

museum

take a tour











lake

fish

Rosa

mountains

hike

5.













Young Jae

national park

explore

Chen and May

water park

swim

C. Look at the list of locations. Choose two places you will go to on vacation. Write about them.

• Write where you will go. • Tell what you are going to do there. • Use contractions.

| Locations | | Activities | |
|-----------|---------------|------------|-------------------|
| beach | water park | explore | camp |
| lake | theater | swim | tour |
| museum | national park | hike | look at animals |
| mountains | ZOO | fish | try new food |
| an island | aquarium | relax | enjoy the scenery |

D. Read and listen to the conversation. Listen to questions 1–4. Answer aloud. Listen to the answers.



Angel: Guess what, Jana! We're going to Hawaii this summer.

Jana: Wow! That's great! Tell me about it.

Angel: We will travel by bus around the island so we can see

the sites.

Jana: What sites will you visit?

Angel: We are going to see volcanoes and local villages.

We will also go swimming with dolphins.

Jana: That sounds like so much fun!

ACTIVITY 3: TALKING ABOUT TRANSPORTATION







A. Study the chart. Then listen and repeat examples 1–7.

By + Mode of Transportation

I am going **by** <u>boat</u>. They're going **by** <u>train</u>. We will travel **by** <u>bus</u>.

She's going **by** <u>plane</u>. OR She's flying. I will travel **by** <u>car</u>. OR I'm driving.



- B. Read the question. Write an answer. Use the word given.
- 1. How will you go to the ruins? (bus)

- 3. How are you traveling to California? (car)
- 2. How will we go to the mountains? (train)
- 4. How are Judy and Roger going to the island? (boat)

ACTIVITY 4: A HAWAIIAN TOUR BROCHURE







A. Listen. B. Read aloud.



Are you going on vacation? Do you want to swim with turtles? Or do you just want to unwind and relax? Here at the Beach Hotel, we have the best tours in Oahu.



We have a bus that will take you to the ocean. Then we will travel by boat to Turtle Canyon. There you can swim with turtles. After swimming, we will feed you lunch.



This hike is two miles. You will see beautiful trees and flowers. Then you can swim at a waterfall.



Travel by bus to the Polynesian Cultural Center. You will stop at ten sites. You will see beaches, pineapple fields, and a temple.



At the Polynesian Cultural Center, you can learn about six different island cultures. You can ride in a canoe. You can watch fire dancing.



A luau is a Hawaiian feast. We serve pork at the luau. It is baked in an underground oven. You will love the cooked pineapple and pork.



Our shops sell everything. You can buy art, jewelry, and other souvenirs. We also sell batteries and cameras.



Come Visit the Beach Hotel!

C. What can you do at the Beach Hotel? Check the boxes next to activities listed in the brochure.

- ☐ watch fire dancing
- □ eat pineapple
- □ eat fish

- ☐ swim with dolphins
- ☐ hike to a waterfall
- ☐ ride in a canoe
- ☐ watch hula dancing
- ☐ see a temple
- ☐ buy souvenirs
- ☐ see volcanoes
- □ eat pork
- □ swim with turtles

PRACTICE PARTNER INSTRUCTIONS





- A. Help your practice partner review the vocabulary for this lesson in the back of this book. Make sure they understand the meaning of the vocabulary.
- B. Help your partner talk about the Hawaiian tour in Activity 4. What will tourists do at the Beach Hotel? How do they get to each location? What is a luau? Which tours would you like to go on? Why?
- C. Help your practice partner make complete sentences using contractions and *be going to* for the pictures in Activity 2B. Then look at the list of locations in Activity 2C. Take turns saying where you will go, what you will do, and how you will get there.
- D. Use the pictures below to create a conversation between two people. Ask about each person's plans for the weekend. Say something about each picture.













E. Pretend that you are going on a three-day vacation this summer. Take turns asking and answering questions about your plans. Where will you go? How will you get there? Who will you go with? What activities will you do each day?

EXPANSION ACTIVITIES: LIVING BELOW YOUR PRIVILEGES









- 1. Learn the vocabulary: cruise, ticket, suitcase, farewell, to include, to miss out
- 2. Listen. 3. Read aloud.



A man was going on a cruise. He was very excited about this vacation. He was going to visit Rome, Athens, and Istanbul.



He had saved his money for a long time. Finally, he had enough money for a ticket.



He didn't have a lot of money, though. So he took food in his suitcase. He ate that food every day.



He didn't go to the restaurants on the ship. He didn't go to the movies, parties, or other activities.



He explored the cities. But most of the time, he stayed in his room. He ate the food that he brought.



On the last day of the cruise, a man asked, "Which of the farewell parties are you going to?"



He said to the man, "I don't have money to go to the parties."



The man said, "You don't need any money. The food, parties, and activities are included in the ticket. You already paid for everything."



The man was shocked and sad. He had missed out on many things.

- 4. Learn the vocabulary: privilege, restrained, associates, worth, soul, capacity
- 5. Read aloud. Then listen.

"if you live up to your **privileges**, the angels cannot be **restrained** from being your **associates**" (*Teachings of Presidents of the Church: Joseph Smith* [2007], 454).

"The **worth** of a **soul** is its **capacity** to become as God" (Thomas S. Monson, "Our Sacred Priesthood Trust," *Ensign* or *Liahona*, May 2006, 56).

- 6. Ponder: As a child of God, what is your potential? What promises has God given you?
- 7. Write: Answer this question: What will you do to live up to your potential as a child of God? _
- 8. Speak: Apply the story to your life. Talk about how you will be different from the man in the story.

ENGLISHCONNECT 2

LESSON 20: HEALTH AND SICKNESS

CONVERSATION: HOW ARE YOU FEELING TODAY?







A. Listen. B. Listen and repeat. C. Write the missing word. D. Read aloud.

1. Hey, Lisa, how are you _____?

2. I'm OK, I guess, but honestly I _____ really tired.

I felt really _____ yesterday too.

3. Oh, that's not good. Do you feel _____?

4. I don't know. I didn't _____ very well last night.

5. If you're not feeling well, you _____ go home and get some _____.

should sick feel rest today tired sleep



Lisa and Ji-Yoo

E. Answer the questions.

- 1. How does Lisa feel?
 - a. She has a headache.
 - b. She is tired.
 - c. She feels light-headed.
- 2. Why doesn't she feel well?
 - a. She didn't sleep well last night.
 - b. She works too much.
 - c. She has a fever.

- 3. What does Ji-Yoo tell Lisa to do?
 - a. Continue working.
 - b. Go to the doctor.
 - c. Go home and rest.

ACTIVITY 2: HEALTHY HABITS









A. Read the sentence aloud. Then listen and repeat.



1. I eat fruit every day.





2. They play soccer twice a week. 3. He goes to the doctor every year.



4. They stay active.



5. She avoids harmful substances.



6. He drinks enough water.



7. They exercise regularly.



8. He gets enough sleep.

B. Write the answer to the question. Use a complete sentence.

1. Is sleeping enough a healthy habit?

Yes, sleeping enough is a healthy habit.

2. Is watching too much TV a healthy habit?

4. Is exercising a healthy habit?

5. Is eating vegetables a healthy habit?

3. Is smoking a healthy habit?

6. Is eating candy a healthy habit?

ACTIVITY 3: GIVING ADVICE









A. Listen to examples 1–5. Choose the correct advice for each person.



Daniel a. You shouldn't run. b. You shouldn't rest.



Anika a. You should take medicine. b. You should wrap it.



a. You should ice it.
b. You should see a doctor.



a. You should drink more water. b. You should wrap it.



Hiroto
a. You should take it easy.
b. You should stretch.

B. Choose the correct answer.

- 1. Stephanie sprained her ankle. She ___ elevate it. a. should ___ b. shouldn't
- 2. He was in a car accident. He ___ go to the hospital.
 - a. should
- b. shouldn't
- 3. Li Wei has a fever. He ___ go to work.
 - a. should
- b. shouldn't

- 4. Pilar doesn't feel well. She ___ take it easy.
 - a. should
- b. shouldn't
- 5. Louis is gaining weight. He _ eat so many desserts.
 - a. should
- b. shouldn't
- 6. Fetu had surgery. He ___ play sports.
 - a. should
- b. shouldn't

C. Write a sentence. Use the words given.

Example: need / You / sleep / to / more

You need to sleep more.

- 1. specialist / You / see / a / should
- 2. a / You / need / note / doctor's

- 3. sugar / should / avoid / You
- 4. use / You / an / should / ointment
- 5. get / a / to / need / prescription / You

D. Listen to each question. Answer aloud in a complete sentence. Listen to the answers.









1

ACTIVITY 4: ANNA GETS SICK









A. Listen to the story. B. Read the story aloud. C. Answer the questions.



Hi! I'm Anna. I try to exercise regularly, eat vegetables, and sleep at least eight hours a night.



Last month, I wasn't feeling well, though. I started working more hours. I didn't have time to exercise. Sometimes I didn't eat enough.



I went to the doctor. He told me that I needed to rest, eat, and exercise to feel better. Now I feel much better.

- 1. What does Anna not usually do to stay healthy?
 - a. Exercise regularly.
 - b. Eat vegetables.
 - c. Eat fruit.

- 2. Why did Anna start feeling sick?
 - a. She is pregnant.
 - b. She is working a lot.
 - c. She has a disease.
- 3. What did the doctor tell Anna to do?
 - a. Rest, eat, and exercise.
 - b. Continue working hard.
 - c. Take medicine.

D. Write 5 sentences about what you do to stay healthy.

PRACTICE PARTNER INSTRUCTIONS





- A. Help your practice partner review the vocabulary for this lesson in the back of this book. Make sure they understand the meaning of the vocabulary.
- B. Look at the pictures below, and practice using *should* or *shouldn't* to talk about healthy habits. Examples: You shouldn't smoke. You should brush your teeth twice a day. You should eat less candy.





















- C. Help your practice partner retell the story in Activity 4.
- D. Talk about your healthy habits. Ask your practice partner to tell you at least five things they do to be healthy. Help them make complete sentences. Tell them what you do to be healthy.

EXPANSION ACTIVITIES: JESUS HEALS A BLIND MAN







John 9:1-41

1. Learn the vocabulary: disciples, blind, sin, righteous, worship, worshipped

2. Listen. 3. Read aloud.



One day, Jesus was walking with his disciples. They saw a man who had been born blind.



The disciples asked if the man or his parents had sinned. The man was blind so that Jesus could heal him and show people God's power.



Jesus made clay out of the dirt. He put it on the blind man's eyes.



Jesus told the man to go wash his eyes. As soon as the man washed the clay from his eyes, he could see.



When his neighbors saw him, they were not sure who he was. He told them that lesus had healed him.



The neighbors took the man to the rulers of the city. The man told them that lesus had healed him.



Some believed him. They said Jesus was a righteous man. Many did not believe him. They said Jesus was a sinner.



The man said that lesus was a righteous man. Later, Jesus asked the man if he believed in the Son of God



The man asked who the Son of God was. Jesus said that He was the Son of God. The man worshipped him.

- 4. Learn the vocabulary: ye = you (the disciples), Thou = you (Jesus), thou = you (Peter), flesh, revealed, thee = you (Peter)
- 5. Read aloud. Then listen.

"[Jesus] saith unto [his disciples], . . . whom say **ye** that I am? And Simon Peter answered and said, **Thou** art the Christ, the Son of the living God. And Jesus answered and said unto him, Blessed art thou, Simon Bar-jona: for flesh and blood hath not **revealed** it unto **thee**, but my Father which is in heaven"

(Matthew 16:15-17).

- 6. Ponder: What do you believe about Jesus Christ?
- 7. Write what you believe about Jesus Christ: ______
- 8. Speak: Tell what you believe about Jesus Christ to three people.

LESSON 21: HEALTH AND SICKNESS

CONVERSATION: HOW ARE YOU FEELING?









| A. Listen. | B. Listen and rep | peat. C. Writ | e the missing | g word. | D. Read a | loud |
|--------------|---------------------|---------------|---------------|---------|-----------|------|
| 1. Hello, Su | usan, how are you _ | | ? | | | |

- 2. Hi, Dr. Green. I don't feel very well. I have had a _____ for three days and my _____ really hurts. I'm in a lot of pain, and I can't sleep.
- 3. Hmm, that doesn't sound good. Where does your back hurt?

It hurts up here, in between my shoulders. I feel a _____ every time I move my neck.

- 4. Did you do something that _____ your back?
- 5. Well, I tried to lift a heavy _____ on Monday.
- 6. I think you pulled a ______. I want you to take this _____ twice a day with food.
- 7. You should take it right after you eat in the morning and evening. Come back and see me in a ______.



muscle feeling back medication pain box today headache sharp week hurt

E. Choose the correct answer(s).

- 1. How does Susan feel?
 - a. She has a headache.
 - b. Her back hurts.
 - c. She broke her back.
- 2. What does Susan feel when she moves her neck?
 - a. tired
 - b. heat
 - c. sharp pain

- 3. What does the doctor think is wrong?
 - a. Susan is sick.
 - b. Susan pulled a muscle.
 - c. Susan is pregnant.

ACTIVITY 2: WHAT'S WRONG?



A. Listen to sentences 1–5. Choose the picture that matches what you hear. Write the number in the box.

























A. Listen to sentences 1–8 and repeat. B. Listen again and write what you hear.







2. _____



3.



4.



5





7. _____



8. _____

ACTIVITY 4: DOCTOR'S INSTRUCTIONS









A. Look at the picture. Choose the instructions that match the picture. Read aloud. Listen.



1. a. Rest for two days. b. Exercise more.



2. a. Don't take medicine.b. Don't take this pill on an empty stomach.



3. a. Elevate your ankle.b. Put ice on your ankle.

B. Rewrite the advice in the form of a command.



Example 1: You should take one pill twice a day. Command: Take one pill twice a day.

1. You need to rest for two days.

Example 2: You shouldn't go to work today. Command: Don't go to work today.

4. You need to drink lots of water and eat fruit.

2. I think you should drink more water.

5. You should wrap and elevate it.

3. You shouldn't exercise for a week.

6. I think you should take allergy medicine.

ACTIVITY 5: "FOR" VS. "SINCE"







A Study the chart R Listen to sentences 1_10 and write the missing words. C. Boad contances 1_10

| A. Study the chart. B. i | listen to sentences 1–1 | o and write the missing words | . C. Read Sentences 1–10 aloud. |
|--------------------------|---------------------------------------|---|---|
| | | <pre>for + a period of time (from start to end)</pre> | since + a point in time (from then to now) X——> |
| a | I have had a cold My back has hurt |) - · | since Thursday. since this morning. |
| | ne es | | 5 |

ACTIVITY 6: WHEN I WAS SICK





A. Listen to the story about a time Felisa was sick. B. Listen again and answer the questions.

1. How many children does Felisa have?_____

5. I have had stiff muscles ______.

- 2. Felisa usually had a lot of ______.
- 3. One day she felt _____.
- 4. What did Felisa try? _____

10. I have had a stuffy nose ____ _ __

- 5. What did Felisa tell the doctor? _____
- 6. How long did Felisa feel tired? _____
- 7. The doctor said she had ______. 8. After one week, Felisa could ______.
- C. Write about a time you or someone you know went to the doctor. What happened? How did you feel? How long did you feel sick? What did you do to get better?

PRACTICE PARTNER INSTRUCTIONS





- A. Help your practice partner review the vocabulary for this lesson in the back of this book. Make sure they understand the meaning of the vocabulary.
- B. Look at the pictures below. Ask your practice partner to describe what's wrong and to give advice. Example: "She has a cold." "She should rest and drink liquids."













C. Look at the pictures below and practice using for or since. Ask your practice partner to describe the symptom, tell how long the patient has had the symptom, and give advice. Example: She has had a fever since last week. She needs to visit the doctor.







three days



a week



Wednesday



Sunday



five days

D. Talk about Felisa's story in Activity 6. Tell about a time you or someone you know was sick. Then ask about a time that your partner or someone they know was sick or went to the doctor. Ask, "What happened? How did you feel? How long did you feel sick? What did you do to get better?









- 1. Learn the vocabulary: critical condition, motto, grief, resurrection, sealing
- 2. Listen. 3. Read aloud.



Our daughter Georgia was 21 years old. She had a terrible bike accident. She was in the hospital in critical condition. Our family said, "It will all work out."



I flew immediately from our mission in Brazil to the USA to be with her. I held on to our family motto—"It will all work out."



But our lovely daughter died just hours before my plane landed.



We felt grief and shock. How could we *still* say, "It will all work out"?



After Georgia's death, our feelings were raw. We struggled. Sometimes we still feel great sorrow. But we understand that no one ever really dies.



Georgia is no longer with us. But we have faith that she is still living as a spirit.



We believe we will live with her eternally if we keep our temple covenants.



We have faith in our Redeemer and His Resurrection. We have faith in His priesthood power and faith in eternal sealings.



We can still say, "It will all work out."

- 4. Learn the vocabulary: remove, thine = yours, align
- 5. Read aloud. Then listen.

Jesus said, "Father, if thou be willing, **remove** this cup from me: nevertheless not my will, but **thine**, be done" (Luke 22:42).

"When we open ourselves to the Spirit, we learn God's way and feel His will" (Neill F. Marriott, "Yielding Our Hearts to God," *Ensign* or *Liahona*, Nov. 2015, 31).

- 6. Ponder: How can you **align** your will with God's will?
- 7. Write three ways that you can have faith in God. ___
- 8. Speak: Ask three people what they do to align their will with God's will. Tell them how you plan to be more open to God's will.

ENGLISHCONNECT 2

LESSON 22: SPECIAL OCCASIONS

CONVERSATION: WHEN IS THE CELEBRATION?







A. Listen. B. Listen and repeat. C. Write the missing word. D. Read aloud.

| 1 | Hev | Rrian | did v | /OLL | hear | about | the | 7 |
|----|------------|--------|-------|-------|---------|-------|------|---|
| ٠. | $I \cup Y$ | Dilai, | ala ' | y O U | i i Cui | about | CIIC | ٠ |

2. No—who is getting _____? Brett and Alisha are!

3. Really? That's great. _____ is the wedding?

4. It _____ on August 15th at 1:00.

5. They are going to have a _____ that evening.

6. I hope they send me an ______.



reception married When wedding will be invitation

E. Answer the questions.

- 1. Who is getting married?
 - a. Brian and Samantha
 - b. Samantha's sister
 - c. Brett and Alisha
- 2. What day will the wedding be?
 - a. January 8th
 - b. August 15th
 - c. November 11th
- 3. When is their reception?
 - a. The morning of their wedding
 - b. The evening of their wedding
 - c. The day after their wedding

F. Listen to Conversation 2. Choose the correct answer.

- 1. What day is Tom's birthday party?
 - a. Wednesday
 - b. Friday
 - c. Saturday

- 2. What time is Tom's party?
 - a. 7:00
 - b. 8:00
 - c. 9:00

- 3. What time will Stuart pick Jenny up?
 - a. 6:00
 - b. 6:45
 - c. 7:00

ACTIVITY 2: "WH-" QUESTIONS WITH THE FUTURE TENSE







A. Study the chart. B. Read aloud. Then listen.

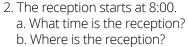
- 1. Question: Where will the party be? Answer: The party will be at Christin's house.
- 2. Q: When is the party? A: The party is on June 13th.
- 3. Q: What day is the party going to be? A: The party is going to be on Saturday.
- 4. Q: What time is the party? A: The party is at 7:00.

| swer. | |
|-------|---|
| | = |

- "Wh-" Questions with the Future Tense Questions Answers At Christin's house. Where will the party be? On June 13th. When is the party? What day On Saturday. is the party going to be? At 7:00. What time
- C. Choose the correct question for each an
- 1. The activity will be at the church.
 - a. When will the activity be?
 - b. Where will the activity be?
 - c. What time will the activity be?

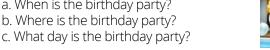


- 3. The graduation is going to be on Saturday. a. Where is the graduation going to be?
 - b. What time is the graduation going to be?
 - c. When is the graduation going to be?
- 4. The birthday party will be at my house. a. When is the birthday party? b. Where is the birthday party?



c. What day is the reception?







D. Listen to questions 1–5. Then listen to answers a and b. Choose the correct answer.

- 1. b.
- 2.









ACTIVITY 3: "YES" OR "NO" QUESTIONS WITH "WILL"









A. Study the chart. B. Read aloud. Then listen.

| | "Yes" or "No" Questions with Will | | | | | | |
|------|---|---|--|--|--|--|--|
| | Question | Answer | | | | | |
| | Will + <u>subject</u> + main verb | <u>Subject</u> + will + main verb | | | | | |
| Will | Henri come to the reception? the graduation start at 3:00? your cousins be at the ceremony? | Yes, <u>Henri</u> will <i>come</i> . No, the <u>graduation</u> will <i>start</i> at 3:30. Yes, <u>they</u> will <i>be</i> there. | | | | | |
| | Will + there + main verb | <u>There</u> + will + main verb | | | | | |
| Will | there be a band at the wedding? there be refreshments at the church activity? | Yes, <u>there</u> will <i>be</i> a band. No, <u>there</u> will not <i>be</i> refreshments. | | | | | |

C. Listen to the invitations. Write the missing information.



Event 1:_____ Time: _____ Day: _____ Details: _____



Event 2:____ Time: _____ Date: ____ Details: _____

| D. | Write | the | words | in | the | correct | order. |
|----|-------|-----|-------|----|-----|---------|--------|

1. party / The / 7:00 / at / will be

3. dancing / There / be /will

2. on / will be / celebration / Saturday / The

4. a party / There / at / will be / my house

E. Write to a friend. Invite him or her to an event. Give as many details as possible. Listen to the examples. Include the event, time, day, date, place, and details.

ACTIVITY 4: A QUINCEAÑERA







A. Listen to the story. B. Read the story aloud.



My name is Ocany. I live in Mexico. Soon, I will be 15. In Mexico, a girl's 15th birthday is a very special occasion.



Before the party, I will practice dancing with my friends.



My mother and I will pick out a beautiful dress.



We'll invite all of our friends and family to the party.



On the day of the party, I will dance a waltz with my father



Everyone will give me their best wishes. My friends and I will perform our special dances.



I'll receive special gifts, such as a pair of high heels, a crown, and a doll. This shows that I am no longer a child. I am a princess in God's eyes.



The food will be amazing. We'll eat mole with chicken and tres leches cake. I can't wait!

PRACTICE PARTNER INSTRUCTIONS





- A. Help your practice partner review the vocabulary for this lesson in the back of this book. Make sure they understand the meaning of the vocabulary.
- B. Help your partner retell the story in Activity 4. How does she prepare for the party? Who will come to the party? What will they do at the party? Take turns talking about an event that was special to you.
- C. Look at the pictures. Take turns inviting each other to the activity. Use the words given.



anniversary



wedding



birthday



funeral



church



retirement party

D. Ask your partner the following questions. Help them answer in complete sentences.

Where will the birthday party be?



When is the wedding?



next week

What time will the reception be?



When will the graduation be?



What time is the baby shower going to be?



tomorrow night

5:00

E. Take turns inviting each other to an event. Include the event, time, day, date, place, and details.

EXPANSION ACTIVITIES: JESUS IS BAPTIZED









1. Learn the vocabulary: baptist, baptize, camel, locust, tell the truth, be fair

Matthew 3:1-16

2. Listen. 3. Read aloud.



John the Baptist lived in the desert for many years. He wore clothes made of camel's hair. He ate honey and locusts.



People came from the cities to hear him teach. He taught the people about lesus Christ.



He told them to repent of their sins and be baptized. John baptized people who repented of their sins.



The people asked John how to live better lives. He told them to share with the poor, tell the truth, and be fair to others.



He said that Jesus Christ would soon come. Jesus would give them the gift of the Holy Ghost.



One day when John was baptizing people in the Jordan River, Jesus Christ came to him. Jesus asked John to baptize Him.



John knew that Jesus had always obeyed God's commandments. He did not need to repent. John thought that Jesus did not need to be baptized.



But God commanded all people to be baptized. Jesus told John to baptize Him. Jesus set an example for us. He obeyed God's commandment to be baptized.



When Jesus came up out of the water, the Holy Ghost came to Him. God spoke from heaven. He said, "This is my beloved Son, in whom I am well pleased."

- 4. Learn the vocabulary: principle, ordinance, baptism, immersion, remission, laying on of hands
- 5. Read aloud. Then listen.

"We believe that the first **principles** and **ordinances** of the Gospel are: first, Faith in the Lord Jesus Christ; second, Repentance; third, **Baptism** by **immersion** for the **remission** of sins; fourth, **Laying on of hands** for the gift of the Holy Ghost" (Articles of Faith 1:4).

- 6. Ponder: Why was Jesus baptized? Why is baptism necessary to return to God?
- 7. Write why Jesus was baptized.
- 8. Speak: Retell the story. Talk about why baptism is necessary to return to God.

ENGLISHCONNECT 2

LESSON 23: SPECIAL OCCASIONS

CONVERSATION: HOW WAS THE WEDDING?







1. Hey, Robyn, how was the _____? 2. Oh, it was a beautiful _____. The bride and groom ______ so happy. 3. I ______, of course. It was kind of bittersweet. 4. Did everything go well for the _____? 5. Yes. We did most of the work _____ the

reception so I ______ to relax and enjoy it. 6. It was so much fun! We _____ a wonderful meal and everyone _____.

7. So many people _____!

8. I _____ with lots of friends and family members.

9. At the end, _____ fireworks. It was great!

10. Well, it sounds like it _____ a success!



cried was able came wedding reception before looked there were danced visited was ceremony

ACTIVITY 2: ASKING QUESTIONS ABOUT EVENTS







Asking Questions about Events—Three Ways

A. Study the chart. Then listen and repeat.

- 1. How was the <u>wedding</u>?
- 2. How did the wedding go?
- 3. What did you do at the wedding?



B. Look at the letter given. Use the pattern that goes with the letter. Ask about the event in the picture. Listen.

 $A = How was the ____?$

 $B = How did the ___ go?$

C = What did you do at the ____?



Example: B, C

reception

- B: How did the reception go?
- C: What did you do at the reception?

birthday party



2. A


1. B

3. B



4. C

baby shower



anniversary party



8. A 5. A 6. B 7. C







A. Listen to each conversation. Choose the picture that matches.



B. Look at the picture. Describe the event. Use the words given. Listen to the examples.



baby shower, fun, eat refreshments, chat



reception, amazing, dance, eat cake



birthday party, great, play games, give gifts



reunion, lots of fun, visit, tell stories

C. Read the email. Answer the questions.

Hi Sophia,

I'm sorry you missed my parents' 40th anniversary party! It was very fun! There was a delicious meal and dancing. I visited with my aunts and uncles and my cousin Buddy. I haven't seen him in a while. There was a band, so we danced and listened to the music. It was an amazing night. Many people came.

I hope you feel better soon!

Rachel

- 1. What kind of party did Rachel go to?
 - a. a birthday party
 - b. a retirement party
 - c. an anniversary party
- 3. What did they do at the party?
 - a. They danced.
 - b. They played games.
 - c. They told stories.

- 2. Who was not at the party?
 - a. Rachel's mom
 - b. Rachel's friend Sophia
 - c. Rachel's cousin Buddy
- 4. How does Rachel describe the night?
 - a. It was boring and long.
 - b. It was beautiful but tiring.
 - c. It was fun and amazing.
- D. Think about an event you went to. Write about it using as much detail as possible. Describe the event and what you did. Listen to the examples.

ACTIVITY 4: KIM'S PERFECT WEDDING









A. Listen to the story. B. Read the story aloud.



Mike and Kim were planning their wedding. "I would like to get married at the beach," said Kim. "That would be perfect." "All I need is you," said Mike.



On the morning of the wedding, Kim took a shower and did her hair. She put on her beautiful dress. "Perfect," she said, looking in the bathroom mirror.



As she climbed out the window, she fell on the ground. "Ow!" she cried, and she rubbed her hurt ankle.



"I would like to have fireworks at my reception too. That would be perfect," she said. "All I need is you," said Mike.



But when she tried to open the door, the doorknob fell off. She couldn't open the door. She couldn't get out of the bathroom.



Kim limped to the beach. Her hair was wet. Her dress was dirty. Her foot was swollen.



"I love to dance!" said Kim. "I want everyone to dance at the reception. That would be perfect!" "All I need is you," said Mike.



At the beach, it started to rain. The guests went home. Mike sat in a chair to wait.



Kim called the band. She reserved the beach. She ordered flowers, food, and fireworks. "This wedding will be perfect," she said.



But Kim was still in the bathroom. Finally, she decided to climb out the small bathroom window.



"All I need is you," she said with a a smile. Mike smiled and kissed her.



She saw Mike. "I'm sorry the wedding isn't perfect," Mike said.

B. Put the sentences in the correct order. Use numbers 2–8.

- ___ Kim ordered flowers, food, and fireworks.
- ___ She got stuck in the bathroom.
- **1** Kim was planning her wedding.
- ___ She took a shower and put on her dress.
- ___ She hurt her ankle.
- ___ It started to rain.
- She climbed out the bathroom window.
- She arrived at the beach with wet hair.

PRACTICE PARTNER INSTRUCTIONS





- A. Help your practice partner review the vocabulary for this lesson in the back of this book. Make sure they understand the meaning of the vocabulary.
- B. Help your partner retell the story in Activity 4A. Say a sentence for each picture. Did Kim have a perfect wedding? Talk about an event you attended that didn't go as planned.
- C. Take turns using the sentence patterns in Activity 2B to ask and answer questions about the pictures in Activity 3B. Do the same with the pictures below.



church meeting, wonderful, sing hymns, study the scriptures



graduation, interesting, listen to speakers, watch the graduates



baptism, special, sing songs, give talks



funeral, sad, cry, tell stories, pray

D. Take turns talking about an event you recently attended. Use as much detail as possible. Describe the event, and talk about what you did.

EXPANSION ACTIVITIES: THE WISE AND FOOLISH YOUNG WOMEN









1. Learn the vocabulary: oil-burning lamp, wise, foolish

Matthew 25:1-13

2. Listen. 3. Read aloud.



Jesus told a story about ten young women who went to a wedding. They waited for the bridegroom to come and let them in. They did not know what time he would come.



The ten women had oil-burning lamps. Five of the women were wise. They brought extra oil with them.



The other five women were foolish. They only had the oil that was in their lamps.



The bridegroom did not come for a long time. The oil in the lamps ran out. The five wise women had more oil to put in their lamps. The five foolish women had to go buy more oil.



While they were gone, the bridegroom came. He let the five wise women enter the wedding.



When the five foolish women returned, the door was closed. They could not go to the wedding.

- 4. Learn the vocabulary: prepare(d), fear
- 5. Read aloud. Then listen.

"For behold, this life is the time for men to **prepare** to meet God" (Alma 34:32).

"If ye are **prepared** ye shall not **fear**" (Doctrine and Covenants 38:30).

- 6. Ponder: What can you do each day to increase your faith in God? How will this prepare you to meet God?
- 7. Write ways that you can increase your faith as you prepare to meet God.
- 8. Speak: Retell the story, and talk about how you can increase your faith as you prepare to meet God.

ENGLISHCONNECT 2

LESSON 24: GOALS AND DREAMS

CONVERSATION: WHAT DO YOU WANT TO DO IN THE FUTURE?

| .0 | \bigcirc | |
|----|------------|--|
| M | נטיו | |
| W) | - 31 | |
| | | |







| A. Listen. | B. Listen and repeat. | C. Write the missing word. | D. Read aloud. |
|------------|-----------------------|----------------------------|----------------|
| | | | |
| | | | |

- 1. So, what do you _____ do after you _____?
- 2. Actually, I'm going to _____ to Hawaii! I got a job there. _____ be moving in July.
- 3. Wow! That sounds wonderful! What will you _____ out there?
- 4. I'll be _____ at the university.
- 5. What a great _____! Do you plan to _____ there _____ a few years?
- 6. I'm not completely sure. I really love teaching—I want to be a ______ so ___ I can stay there, _____ I will.
- 7. But if you receive a good _____ offer somewhere else, will you _____? You know, to be closer to your family?
- 8. Honestly, I'm not sure. ____ how things turn out.



be doing plan to take it We'll see move teaching graduate then [] if job opportunity professor stay for

ACTIVITY 2: TALKING ABOUT FUTURE PLANS

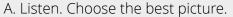












1. a.



2. a.



3. a.





b.

















B. Study the chart. Listen and repeat the examples aloud.

| Talking about Future Plans | | | | | | |
|----------------------------|---|----------------|---|--|--|--|
| I / you / we / they | want to hope to plan to would like to | be get | married / a father / a mother / a teacher married / a degree / a job | | | |
| he / she | wants to hopes to plans to would like to | study go to | English / business / science / education school / another country | | | |

C. Look at the letter. Use the pattern that goes with the letter. Talk about the people in the picture. Listen.

- A. _ want(s) to . . . in the future.
- B. _ hope(s) to . . . in the future.
- C. _ plan(s) to . . . in the future.
- D. _ would like to . . . in the future.



Example: C Marica and Kevin—married

C. Marica and Kevin plan to get married in the future.

1: D

Sammy—profes-

sional basketball



2: B



Noa and Cesar travel



Jorge new car



4: C

I— English teacher



iviia business degree

D. Finish the sentences about your future plans. Be creative.

Example: When I retire, I would like to move to a warm place.

- 1. When I graduate from college, _____
- 2. When I get married, _____
- 3. When I get a good job, ______
- 4. When I finish studying English, _____

ACTIVITY 3: ASKING ABOUT FUTURE PLANS







- A. Study the chart.
 Listen and repeat the examples.
- B. Listen. Then ask a question about the person's future plans.

| Asking about Future Plans | | | |
|---------------------------|--|-------------------------|--|
| What do you | want to do plan to do hope to do | when you finish school? | |
| What would you like to | after you finish school? | | |
| What are your plans (fo | | | |





2.



3.



4.



5.



ACTIVITY 4: GERTRUDE ELION'S DREAM







A. Listen to the story. B. Read the story aloud.



Gertrude Elion was born in New York City in 1918. She was a quiet girl. She loved to read. She was short and had red hair.



When she was 15, her grandfather got very sick. He was very tired and he had a stomachache. They took him to the hospital. He had cancer. The doctors couldn't help him. He died.



Gertrude said, "I want to help sick people." Her father said, "Be a dentist. You will make a lot of money." But Gertrude had a dream. "I want to find new medicines." she said.



In 1937, she got a degree in chemistry. But she couldn't get a job in a laboratory because she was a woman.



Then her fiancé got sick. He had a fever. He was weak and his feet were swollen. He had an infection in his heart. The doctors couldn't help him. He died. Gertrude was very sad.



"I still want to help sick people," she said. During the day, she worked as a secretary. At night she went to school. She got another degree.



Seven years later, she started to work in a laboratory. Gertrude and her boss, George Hitchings, studied medicines. They studied sick cells. She worked late and on weekends.



Gertrude and George discovered a special medicine. This medicine allows people to have organ transplants. Her medicine saves lives.



"I'm happy," she said. "It's a wonderful life." In 1988, she received the Nobel Peace Prize. Gertrude Elion never gave up on her dream. What is your dream?

C. Listen to questions 1–6. Say the answers aloud. Listen to the answers.

PRACTICE PARTNER INSTRUCTIONS

- A. Help your practice partner review the vocabulary for this lesson in the back of this book. Make sure they understand the meaning of the vocabulary.
- B. Look at the chart in Activity 3A. Take turns asking each other questions about the future. Use each of the five phrases: "What do you want to do, plan to do, hope to do . . . ? What would you like to do . . . ? What are your plans for . . . ?"
- C. Help your partner retell the story in Activity 4 using their own words. Say something for each picture. Ask questions about the story. What did Gertrude's dad hope for? What did Gertrude plan to do? Why did she care about medicine so much? What happened to her fiancé? What did she discover? What is **your** dream?
- D. Talk about two of your goals for the next year. Then talk about what you want to do in the next five years. Use as much detail as possible. Talk about what you will do to accomplish your goals.









- 1. Learn the vocabulary: run track, details, Paralympic Games, Olympics
- 2. Listen. 3. Read aloud.



"My name is Jason Smyth. I'm from Ireland. I just got married. I run track, the 100 and 200 meters. I started running when I was 15.



I have less than 10% vision. I can see a lot of colors around, but I can't see the details.



Beijing 2008 was my first Paralympic Games. I won both the 100- and 200-meter races with world records.



Four years later was the Paralympics in London. Thankfully, I did exactly what I did in Beijing—I won the 100 and 200 with world records again.



My goal for the next four years is to make it to the Olympics. I just missed out on doing that by 0.04 seconds. That was difficult.



Hopefully, I can improve a little bit each year. I will keep working hard every day.



We all experience challenges and trials in whatever we do. I've learned that what limits me from doing something is me.



The Church of Jesus Christ of Latter-day Saints, my wife, and my family have been great influences and supports for me.



I'm a sprinter. I'm a four-time Paralympic gold medalist. I'm a brand-new husband, and I'm a proud Irishman."

- 4. Learn the vocabulary: realize, capable, imagine, strengthen
- 5. Read aloud. Then listen.

"You are stronger than you **realize**. You are more **capable** than you can **imagine**. You can do it now!" (Dieter F. Uchtdorf, "You Can Do It Now!," *Ensign* or *Liahona*, Nov. 2013, 57).

"I can do all things through Christ which **strengtheneth** me" (Philippians 4:13).

- 6. Ponder: What are your dreams and goals for the future? What do you need to do to achieve your goals?
- 7. Write three of your goals for the future. _
- 8. Speak: Tell three people about your goals for the future.

ENGLISHCONNECT 2

LESSON 25: REVIEW

ACTIVITY 1: ME AND MY FAMILY









A. Listen to passages 1–4. Answer the questions.

Olga One:

Olga Two:

- 1. Who is Olga sitting with?
 - a. her Aunt Nina
 - b. her mother
 - c. her grandmother
- 2. How does Olga compare to her mom?
 - a. Olga's hair is straighter and darker.
 - b. Olga's hair is lighter and curlier.
 - c. Olga's eyes are the same color.



Olga Three:

- 3. Who are the other two children in the picture?
 - a her brother and sister
 - b. her niece and nephew
 - c. her cousins

Olga Four:

- 4. Who is the oldest sibling?
 - a. Aunt Dasha
 - b. Uncle Val
 - c. Olga's father
- 5. Who is the tallest sibling?
 - a Aunt Dasha
 - b. Uncle Val
 - c. Olga's father
- B. Pretend you are talking on the phone to someone you have never met. Listen to the example.

Describe yourself. Say:

- · what you look like.
- · what your personality is like.
- what hobbies and interests you have.



C. Ask the person in the picture how he or she feels. Listen to the answers. Respond with empathy.

1.



2.









D. You are starting a new job today. Write a response to this text message from your friend.



Hey, good luck with your first day today! I'm excited for you! Are you excited too? Are you nervous? Or maybe you're tired because you didn't sleep well? How do you feel?

ACTIVITY 2: WHERE I LIVE AND WHAT I DO









A. Read about where Liza lived when she was younger. Answer the questions aloud. Listen to the answers.

Liza One

I grew up in a small town in Colorado. My house was at the end of the street. There was a big empty field next to my house. My siblings and I played outside in the field a lot.



- 1. Where did Liza grow up?
- 2. What was next to her house?
- 3. Where did Liza play?



At school, I was very obedient and respectful. Sometimes it was hard to make friends. I had a few friends who were very outgoing and happy, though.



- 4. What was Liza like at school?
- 5. Was it hard or easy for Liza to make friends?

- B. Describe where you live now. Listen to the example.
- Tell about your home.
- Tell what you like and dislike about where you live.



C. Imagine that you just moved away from home. Read the emails from your mom. Answer her questions.



Email One

How are you doing in your new place? Tell me about your life. What do you do in the morning? What do you do in the afternoon? What do you do in the evening? I miss you.

Love, Mom

Email Two

That's nice. What did you do on the weekend? Hope to see you soon.

Love, Mom

| Answer | One |
|--------|-----|
| Answer | One |

| Answer | $T_{M/O}$ |
|---------|-----------|
| VII2MEI | 1 000 |

ACTIVITY 3: IN THE COMMUNITY

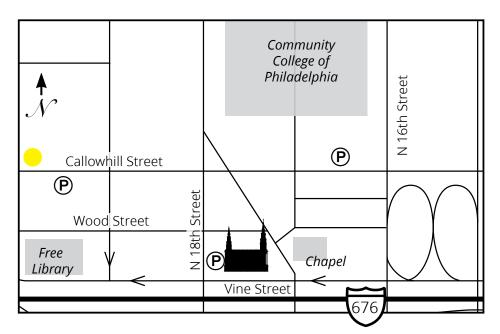






| • |
|-----|
| |
| - 1 |
| |
| = |

A. Look at the map. Start at the yellow dot. Read the directions. Choose the correct place on the map.



My house is at the west end of Callowhill Street. From there, go east on Callowhill Street. Turn right on North 16th Street. Go three blocks south until you get to Vine Street. Turn right on Vine Street. Then go one block west. The building will be on the right.

- a. Free library
- b. Church
- c. Community college

B. You need to make a salad for dinner tonight, and you are at an outdoor market.





- Read your list.
- Ask the seller how much each item on your list costs.
- · Say how much you need.
- Listen to the examples.

C. Look at the pictures. Write which item you prefer and why. Use at least four different adjectives.



2.



electric scooter

backpack

briefcase

D. You are visiting the doctor because you hurt your leg or your arm. Read what the doctor says.

• Tell the doctor where your pain is.

• Describe how you got injured.

Listen to the examples.

Doctor: Hi, what seems to be the problem today?

You: _____

Doctor: That doesn't sound good. Can you tell me exactly where it hurts?

You:

Doctor: Did something happen to cause this injury?

You: _

Doctor: I think you sprained it. You will need to rest for a week and put ice on it.





ACTIVITY 4: SPECIAL EVENTS

A. Listen to Li talk about her holiday plans. Answer the questions.



- 1. What holiday is Li celebrating?
 - a. Independence Day
 - b. Lunar New Year
 - c. Christmas
 - d. Easter
- 2. Who will be there? (Choose all that are correct.)
 - a. her cousins
 - b. her friends
 - c. her grandparents
 - d. her aunts

- 3. What will she do? (Choose all that are correct.)
 - a. eat a big dinner
 - b. play games
 - c. watch fireworks
 - d. go to church
- B. Talk about your plans for the next holiday.
 - What is the holiday?
 - Who will you spend it with?
 - · Where will you be?
 - What activities will you do?

ACTIVITY 5: GOALS AND DREAMS





A. Say what you would like to do five years from now. Listen to the examples.

- What goals do you want to reach?
- What will you do to accomplish those goals?





B. Think about learning English.

Write:

- · why you are studying English.
- how this course has helped you so far.
- what your goal is for continuing your English study.
- · what you will do to reach your goal.

ACTIVITY 6: LOST ON THE ICE







A. Listen to the story. B. Read the story aloud.



When Ernest Shackleton was 40, he dreamed of reaching the South Pole. He sailed his boat to an island in Antarctica called South Georgia.



He and his crew started for the South Pole. But, in February, his boat got trapped in the ice. It was stuck. His men fished for seals, raced the dogs, and played soccer.



Then it got dark. It was dark from June until September. The men sang songs and read books. But in September the boat sank under the ice.



"We will walk to water," said Shackleton. They pulled small boats and walked. In December, the men were tired of walking. They camped in tents on the ice.



One night in April, the ice cracked. Their tents fell in the water. One of the men fell in too. Shackleton saved him from drowning.



After that, they found water. They sailed in the small boats. Then they came to a place called Elephant Island. No one lived there. They were far from home.



On April 24th, Shackleton told the men, "I will get help." He left with three men in a small boat. Three weeks later, they were back in South Georgia.



But the town was on the other side of a mountain. They hiked for 36 hours. They stopped to eat, but they didn't sleep. It was too cold.



After he reached the town, Shackleton got a new boat. He sailed back to Elephant Island to get his men. Everyone was still alive. They were happy to see him. He saved them when they were lost on the ice.

- C. Read the questions about the story. Answer aloud. Listen to the answers.
 - 1. Who was Ernest Shackleton?
 - 2. What was Shackleton's goal?
 - 3. What two things happened to Shackleton's boat?
 - 4. What happened when they were sleeping in tents on the ice?
 - 5. Why did Shackleton leave Elephant Island?
 - 6. What did Shackleton have to do when he reached South Georgia?
 - 7. How many of Shackleton's men died before he returned?

PRACTICE PARTNER INSTRUCTIONS





- A. Help your practice partner describe the physical characteristics of people in his or her family. Ask, "What does your mother look like? What color are your sister's eyes? Who is (adjective + er), your mom or your dad? Who do you look like?"
- B. Now, each of you find a picture of your family. Take turns asking and answering questions about the people in your family. What are their hobbies and interests? Do you have any of the same hobbies or interests? Who are you most like? Compare yourself to two of your family members.
- C. Look at the pictures in Activity 1C. Ask what happened. Ask how the person feels. What can you say to each of them?
- D. Talk about where you grew up. Take turns asking and answering the questions. Say as much as you can. Where did you grow up? What was your house like? What did you like or dislike about your house? What was close to your house? What were you like when you were young?
- E. Look at the conversation in Activity 3D. Help your partner talk about injuries and treatments. Take turns being the doctor and the patient.
- F. Look at Activity 4B. Take turns asking and answering questions about your plans for the next holiday.
- G. Look at the pictures. Help your practice partner talk about one of the events in these pictures. When was it? Who was there? What did you do?









EXPANSION ACTIVITIES: LEARNING ENGLISH HAS BLESSED MY LIFE









- 1. Learn the vocabulary: prophet, translator, apply
- 2. Listen. 3. Read aloud.



My name is Vinny. I'm from Brazil. This is Kyle. He was one of my companions on my mission. He was the person who helped me to learn English.



Learning English helped me to have a good education today. It helped me to have a good job.



It also helped me be able to listen to the prophets and understand what they are telling me. It has truly blessed my life.



I'm Marco. I'm from Ivory Coast. This is my wife, Elizabeth, and this is baby Lima.



I was blessed on my mission to serve with companions who helped me improve my English.



After I finished my mission, I was blessed to be one of the official translators for the Church in West Africa



My name is Vanessa. This is my sister Fabiela and my father, Fabio. We live in Honduras. My father has a construction company.



He is leaving on a mission for the Church. My sister and I are going to take care of the business when he is gone. We wouldn't be able to do this without English.



English is helping me to develop new skills and new knowledge that I can apply here in my country. English has really blessed my life.

- 4. Learn the vocabulary: diligent, seek, mysteries, unfold, perseverance, demonstrate, tough, give up
- 5. Read aloud. Then listen.

"For he that diligently seeketh shall find; and the mysteries of God shall be **unfolded** unto them, by the power of the Holy Ghost" (1 Nephi 10:19).

"Perseverance is demonstrated by those who keep going when the going gets tough, who don't give up even when others say, 'It can't be done'" (James E. Faust, "Perseverance," Ensign or Liahona, May 2005, 51).

- 6. Ponder: How will you be able to bless others by learning English? What will you do after you finish this English class to keep learning English?
- 7. Write a list of three or more goals for improving your English skills.
- 8. Speak: Tell your English goals to three people.

EnglishConnect 2: Vocabulary

LESSON 1

board chair computer desk

partner

screen
vocabulary
command
focus
introduce

listen to look at pay attention practice quiet down

request respond return to say

write

LESSON 2

cook
listen to music
play soccer
play the violin
sew
shop
sing

travel watch sports watch TV Australia
Austria
Brazil
Cambodia
Canada
Colombia
Egypt
England

Ethiopia

France
Germany
India
Israel
Italy
Japan
Korea
Mexico
Nigeria

Peru
Philippines
Russia
South Africa
Switzerland
Taiwan
Turkey
United States

LESSON 3

cook dance fish jog paint play read socialize

swim

visit friends
write
baseball
basketball
bowling
card games
crossword puzzles
games

museum

sports
volleyball
boring
challenging
fun
interesting
relaxing
tiring

soccer

adopted divorced

married separated artistic

athletic funny intelligent tall short thin

young old

fat

family reunion family gathering

aunt

brother-in-law

cousin

father-in-law grandchildren granddaughter

grandfather/grandpa

grandmother/grandma grandparents grandson

great-grandfather

great-grandmother

mother-in-law

nephew newlyweds

niece relatives sister-in-law stepbrother stepfather stepmother stepsister

uncle

LESSON 5

married
single
bald
long hair
short hair
beard

glasses tall short big small young
old
loud
quiet
strong
weak
dark
light

athletic beautiful cheerful competitive energetic funny generous intelligent

intelligent kind nice outgoing patient pretty thoughtful

afraid embarrassed responsible enthusiastic rude amused exhausted sad angry frustrated selfish arrogant bored grouchy surprised guilty calm tired competitive happy uneasy courageous jealous uplifting wild creative mad distracted patient youthful

LESSON 7

can you I have to clean make a phone call could you I need to contact pick up

will you I need you to drop off run an errand

would you I want you to fix send

I can please give a ride take care of

I can't lend take someone to a place

LESSON 8

by the desert peaceful safe avenue in the mountains unsafe lively city community near a lake noisy beautiful neighborhood near the ocean quiet ugly not crowded road on the coast expensive

street busy crowded inexpensive town polluted historic dry

town polluted historic dry village popular modern humid

across from
between
close to
far from
in front of
near to
next to
there was

there were

angry
athletic
bossy
brave
calm
careful
creative
disobedient
disrespectful

energetic friendly funny happy helpful honest kind mean neat obedient
outgoing
patient
respectful
shy
silly
talkative
well-behaved
wild

LESSON 10

brush my teeth
dance
do chores
do laundry
eat
eat breakfast
eat dinner
eat lunch
exercise
get dressed
get my hair cut
get sick

get up
go dancing
go grocery shopping
go home
go ice skating
go on a date
go snowboarding
go to a concert
go to bed
go to school
go to the dentist

go to the doctor
go to the mechanic
go to work
listen to music
play sports
shop
study
take a shower
visit relatives
watch TV
work

always
usually
sometimes
never
every day
every weekend
once a week
once a month
once in a while
right now

LESSON 11

a week ago last Monday last month last week last weekend last year over the weekend the other day yesterday

left ate made brought came read said caught did saw fell told found took traveled gave got visited had went

a few days ago
a few years ago
last month
last week
last year
on Saturday
one day ago
one year ago
yesterday

LESSON 13

kept Christmas New Year's Eve known became met began paid built ran forgot remembered graduated sat held spent

thought traveled was were worked wrote

taught

LESSON 14

strawberry count apple tomato banana watermelon bean noncount beef carrot bread coconut broccoli egg kiwi butter cereal mango nut cheese pineapple chicken potato corn

fish
flour
juice
lettuce
meat
noodles
pork
rice
soup
sugar
wheat
bag

can
cup
glass
head
kilogram
liter
loaf
ounce
pound
quart

bunch

affordable tight estimate penalty loose expense expensive price comfortable cheap fee rate high-tech uncomfortable fine tax simple dressy good deal toll modern casual payment tuition

old-fashioned

LESSON 16

airport department store mall

bakery embassy movie theater

bank fire station museum

bookstore garage neighborhood

bowling alley gas station park

bus stop government building police station cathedral grocery store post office church health club restaurant city hall hospital stadium

convenience store library store

LESSON 17

bring celebration parade come circus picnic invite concert play in a few months elections race in one week fair rodeo

in two days fundraiser school performance

next year

celebrate relax spend time visit

festival festivities independence holiday national holiday religious holiday traditions

vacation

always every frequently never often once in a while rarely seldom sometimes usually

LESSON 19

by boat
by bus
by car
by plane
by train
amusement park
aquarium
art gallery

amusemen aquarium art gallery beach campsite fair island
lake
mountain
museum
national park
nightclub
scenery
sites
summer camp

theater tour

avoid

bathe

water park
zoo
backpack
bike
boat
camp
explore
fish
get away

go rock climbing

sail sightsee ski surf swim

relax

travel

try new food unwind

LESSON 20

diet

need to
should
shouldn't
once a week
three times a day
twice a day
bruised
exhausted
mild
red

severe

sprained

swollen tired cover
elevate
a day
exercise
gain weight
ice it
put heat on it
rest
rub
stretch
take it easy
take medicine
wrap it

doctor's note drug ointment physician prescription prevention referral specialist surgery treatment

allergy flu sore throat light-headed body ache gas sprain nauseated

broken arm headache stiff muscle sick broken bone stomachache heartburn terrible chills insomnia stuffy nose tired cold medication sunburn weak cough pills ulcer bruise watery eyes burn cramps rash diarrhea runny nose awful cut

dry eyes sharp pain constipated pull a muscle

LESSON 22

earache sore muscle dizzy scrape

fever

in a few days birthday graduation next week bridal shower invitation soon celebration party

tomorrow night condolences reception anniversary congratulations refreshments announcement engagement retirement

baby shower funeral special occasion

best wishes gift wedding

LESSON 23

amazing lots of fun visit

awesome strange walk down the aisle

awful surprising watch beautiful tiring bride bittersweet wonderful groom boring chat gift

boring chat gift
creepy dance wedding
exciting dress up reception
frightening get together graduation

horrible throw the bouquet ceremony

long toast the bride and groom

I hope to education engineer
I plan to engineering farmer
I want to English fisherman
I would like to math nurse

get a degree science photographer get married architect politician

have children artist restaurant owner

biologybank tellersalespersonbusinesscashierscientistchemistrydoctorteacher

LESSON 1

Activity 2C:

| Short a | Long a |
|---------|--------|
| apple | ape |
| and | ate |
| at | April |

| Short e | Long e |
|---------|--------|
| end | eat |
| egg | ear |
| exit | eel |

| Short i | Long i |
|---------|--------|
| itch | ice |
| it | ivy |
| in | ľm |

| Short o | Long o |
|---------|--------|
| odd | over |
| olive | open |
| on | old |

| Short u | Long u |
|-------------|-----------------------|
| under | unit |
| up uncle | United States uniform |

Activity 3D:

1. Rosa 2. Jinyou 3. Zack 4. Veronica 5. Quincy 6. Gabrielle

LESSON 2

| Conversation: | Activity 3A: | Activity 5C: | Activity 6A: |
|---------------|--------------|---------------|-------------------------------------|
| 1. What's | 1. c | 1. likes | 1. She doesn't like to sew. |
| 2. Where | 2. b | 2. What | 2. He likes to sing. |
| 3. from | 3. d | 3. don't like | 3. They like to play the piano. |
| 4. about | 4. a | 4. So | 4. They don't like to cook. |
| 5. this | 5. c | Activity 5E: | Activity 6B: |
| 6. She's | 6. b | 1. a | 1. Sarah is from England. She likes |
| 7. likes | Activity 3B: | 2. b | to travel. She likes to bake. She |
| 8. like | 4, 1, 3, 2 | 3. a | bakes with her friends. |

LESSON 3

| 1. what 1. 2. Well 2. 3. Why 3. 4. because 4. 5. basketball 5. 6. don't 6. 7. not 7. 8. doing 8. 9. boring 9. | jogging cooking dancing reading bowling doesn't playing games | Activity 3A: 1. a 4. a 2. b 5. b 3. b 6. a Activity 3B: 2. I don't like doing crossword puzzles because it's boring. 3. He likes fishing because it's fun. 4. We don't like cooking because it's difficult. | Activity 3C: 1. b 3. a 2. c 4. b Activity 5C: 1. Sunday likes working with old people. He likes baking and smiling. He likes African dancing. 2. He likes working with old people because he feels happy with them. |
|---|---|---|--|
|---|---|---|--|

LESSON 4

| Conversation: | Activity 2B: | Activity 4A: | Activity 4C: |
|---------------|--------------|------------------------------|--|
| 1. family | 1. a | 1. a | 1. cousin, red hair and freckles, smart |
| 2. have | 2. c | 2. a | 2. grandmother, gray hair, a good cook |
| 3. just | 3. a | 3. b | 3. brother, dark curly hair, athletic |
| 4. cousins | 4. c | 4. a | 4. aunt, three children, married, 40 years |
| 5. actually | | Activity 4B: | old |
| 6. really | Activity 3B: | 1. My great-grandfather has | Activity 5B: |
| 7. is | 1. have | a beard. | 1. Are they married? |
| 8. older | 2. is | 2. My brother and my sister | 2. What does she like doing? |
| 9. same | 3. have | are quiet. | 3. How old are you? |
| 10. Where | 4. has | 3. My sister has curly hair. | 4. Do you like playing soccer? |
| 11. works | 5. are | 4. My grandparents are old. | 5. Where do they live? |
| | 6. has | 5. My niece is tall. | 6. Is she athletic? |

LESSON 5

1. a

2. b

3. b

4. a

5. b

Conversation: 1. taller 2. beard 3. funny 4. What's 5. thin

6. like, than

8. outgoing

7. quiet

9. bald

- **Activity 2C:** 1. Kylie is louder than Sam.
- 2. Danilo is younger than Grandma.
- 3. Odalys is shorter than Paula.

Activity 3B:

- 1. My cousin is more athletic than my sister.
- 2. Cars are more expensive than bicycles.
- 3. Jacques is less competitive than the other chefs.
- 4. My uncle is more generous than my aunt.

Activity 4B Activity 5B:

- 1. She is going to a family reunion.
- 2. He swims at the beach.
- 3. Grandma and Chloe's aunts are cooking.
- 4. She takes the cousins to the park. She plays soccer.
- 5. He likes to read.
- 6. She feels loved. She knows they love her.

LESSON 6

Conversation:

- 1. all right
- 2. sad
- 3. frustrated
- 4. What
- 5. Why
- 6. had
- 7. it's, be
- 8. sorry, mad
- 9. because, phone

Activity 2A:

- 2. Yes, she is mad!
- 3. No, he's sad. 4. No, she's tired.
- 5. I'm bored.
- 6. Yes, I'm so happy!

Activity 3A:

There is no correct answer for these questions. They are opinions.

Activity 4A: Activity 5A: Activity 6C:

4. b

- 1. f 1. a 2. h 2. b
- 3. d 3. c
- 4. b 5. a
- 6. g
- 7. c 8. e

- 1. King Sinbad was not calm.
- 2. He had a falcon.
- 3. Sinbad got lost. He was thirsty.
- 4. Finally, he found some water.
- 5. The falcon spilled the water twice.
- 6. He killed the falcon with his sword. 7. Then he saw a snake in the water.
- 8. Sinbad was very sad.

Activity 4B:

There is no correct answer for these questions. They are opinions.

LESSON 7

Conversation:

- 1. can
- 2. can't
- 3. could 4. need,
- phone call
- 5. drop
- 6. pick
- 7. take

Activity 2B:

- 1. Can you make dinner?
- 2. Will you help cook?
- 3. Could you help clean?
- 4. I want you to clean.
- 5. Would you fix the sink?

Activity 2D: Answers will vary

- 1. Could you wash these clothes?
- 2. Can you clean the floors?
- 3. Would you give your cousin a ride?
- 4. Will you send an email with my schedule?

Activity 2E:

- a. 3 c. 1 e. 6
- d. 2 f. 4 b. 5

Activity 4A Example:

Hi, Joe. I am late because I locked my keys in my car. I need you to go to the meeting. I want you to take notes. I need you to email the notes to me. Thanks!

LESSON 8

Conversation:

- 1. Street
- 2. lively 3. living
- 4. house, noisy

beautiful

- 5. Road, historic 7. neighborhood,
- 8. move

Conversation E:

- 1. d
- 2. a

Activity 2B:

- 1. My street is busy at night.
- 2. My neighborhood is unsafe.
- 3. My city is historic.
- 4. My town is cold.

Activity 3C Examples:

- 1. The village is by a lake. The village is not busy. The village is beautiful.
- 2. The street is quiet. The street is safe.
- 3. The neighborhood is popular. The neighborhood is busy. The neighborhood is crowded.

Activity 4B:

- 1. in
- 4. in

- 2. on 3. in
- 5. on 6. in
- 7. on

Activity 5B:

- 1. Tabata grew up in Costa Rica.
- 2. Yes. It is peaceful. It has beautiful beaches. The air is fresh. Her garden is always green.
- 3. The organization of the Church made her feel safe.
- 4. She taught missionaries to clean. She went to the hospital with them.

Activity 5C Example:

My hometown is in California in the US. I like it there because I live close to the beach. My town is small, so it is quiet and peaceful. It is warm most of the year.

LESSON 9

| 6 |
|-----------------------|
| Conversation: |
| 1. grow, Where |
| 2. next to, there was |
| 3. was, near, were |
| 4. shy, had |
| |
| Conversation E: |
| 1. c |
| |

Activity 2B: Activity 3B: 1. b

- 1. My sister and I were silly.
- 2. He was mean. 3. I was happy.
- 4. I was shy.
 - 5. They were strict.

Activity 3C:

1. b, e, f

Activity 3D:

1. Izak and his family had a small boat. They had a motorcycle too. Also, they had three big dogs.

on E:

Activity 2C:

2. a

3. a

4. b

5. a

6. b

7. b

2. a 3. c

Example: There was one tall tree in front of the house. There were three houses next to each other. There was a mountain behind the houses.

LESSON 10

Conversation:

- 1. every 2. usually, always
- 3. Sometimes
- 4. busy 5. When
- 6. once a month

Conversation 1E:

- 1. b 2. a
- **Activity 2B:**

| 1 | 2 | <u>3</u> | 4 | _5_ | 6 |
|---|---|----------|---|-----|---|
| 3 | 2 | 1 | 2 | 1 | 1 |
| 1 | 3 | 3 | 3 | 3 | 3 |
| 2 | 1 | 2 | 1 | 2 | 2 |

2 1

Activity 2D Examples:

- 1. I always eat lunch with my sister on Friday.
- 2. I usually go grocery shopping on Saturday morning.
- 3. I sometimes clean my house on Saturday.
- 4. I never go shopping on Sunday.

LESSON 11

Conversation: 1. yesterday 2. went 3. did 4. bought 5. a week ago

- **Activity 2C:** Activity 3B: 1. bought 1 2 2. shopped 3. saw 4. came
- 2 3 1 4 5. wanted 3 6. exercised
- 8. read 9. watched 10. studied

7. left

Activity 3C: Activity 3D Example 1:

I was sick over the weekend. I didn't feel well on 1. C, E, H Friday. On Saturday, I woke up with a fever. 2. B. F. G 3. A, D, I

I took medicine. I slept. I stayed home all day and watched movies.

Example 2:

On Friday, I went to my friend's house. My friend and I talked. We ate dinner together. On Saturday, I cleaned my home. First, I cleaned my kitchen. In the afternoon, I cleaned the bathroom. In the evening, I was so tired. I fell asleep on the sofa.

LESSON 12

Conversation:

- 1. Why
- 2. wanted, How, What
- 3. played, watched

Activity 2D:

- 1. I drove to work on Monday.
- 2. I rode the bus home on Friday.
- 3. On Sunday, I called my family.
- 4. Last Saturday, I played with my nephew.

Activity 3C:

- 1. I had a lot of fun.
- 2. I paid bills Saturday night.
- 3. I rode the bus because I crashed my car.
- 4. I stayed home because I felt sick on my birthday.
- 5. I played in a tournament last week.
- 6. The meeting was long and boring.

Activity 3D Example:

I learned a new game. My friends really like this game, so they wanted me to learn. Last weekend, I went to my friend's house to play the game. My friend taught me how to play it. It was hard to learn, so I didn't really like the game.

Conversation:

- 1. were
- 2. graduation
- 3. How
- 4. brought, graduated
- 5. years ago, it's been
- 6. when, had, stayed up, was
- 7. didn't do, after, went, slept

Activity 2C:

- 1. she brushed her teeth.
- 2. she walked to work.
- 3. she put on her uniform.
- 4. she made bread.
- 5. Diana took a bus
- 6. Diana texted a friend

1. b

3. d

4. a, b

5. b, d

6. b, d

2. a, c, d

LESSON 13

Activity 2E:

When I left work, I was really tired.

When I got on the bus, I saw my friend Sumi.

I picked up dinner at a restaurant when I got off the bus.

I went home when I was done with dinner. When I arrived home, I took my dog for a walk.

Activity 2F:

- 1. Isa broke her wrist when she ran in a race. She was 14 years old. It hurt for a long time.
- 2. Eric was in school when he won an award. He won an award for having a good score on a test.

LESSON 14

Conversation: 1. the market 2. pick up 3. a loaf of 4. make

- 5. tomatoes, fruit 6. meat
- **Conversation E:** 1. b
- 2. a 3. c

Activity 3B: Activity 3C:

- 1. She needs two loaves of bread. 2. She needs three liters of milk.
 - 3. She needs a pineapple. 4. She needs a bag of rice.
 - 5. She needs a bunch of bananas.
 - 6. She needs a head of lettuce.

Activity 3D:









Activity 3E:

- 1. b
- 2. a
- 3. b 4. a

Activity 4B:

- 1. is, does, cost, costs
- 2. are, do, cost
- 3. are, do, cost, cost
- 4. is, does, costs

LESSON 15

Conversation: 1. smartphone 2. kind 3. compact 4. expensive 5. much 6. deal 7. cheaper

Conversation E: 1. c

Activity 2B:

1. a

2. b

3. b

4. a

5. b

6. a

7. b

2. b

Activity 3B:

Activity 3C:

Activity 2C: 3. b 1. a 2. a 4 h

1. The school is next to the store. OR

The school is close to the store.

3. The brown house is behind the cafe.

- **Activity 2D:** 1. tighter than 2. looser than
 - 3. less comfortable than 4. more old-fashioned than 5. less modern than

LESSON 16

4. The red house is in front of the purple and blue house.

2. The store is between the cafe and the school.

Conversation:

- 1. movie theater
- 2. between, mall, down
- 3. close to
- 4. museum
- 5. across from
- 6. where

Conversation E:

- 1. b
- 2. a
- 3. b

1. c

- 2. a
- 3. d
- 4. b
- 5. c

Activity 3D:

- 1. a
- 2. b
- 3. a

Activity 3E:

Go east on First Street. Go straight for two blocks. Turn right on Third Street. The store is on the right, behind the library.

| | | | Answer key—EnglishConnect 2 1 |
|---|--------------------------------|--|---|
| EnglishConne | ct 2 | LESSON 17 | |
| Conversation: 1. going, party 2. going to be 3. will, surprise 4. invite 5. planning 6. bring 7. going to, drinks 8. I'll | Conversation E: 1. c 2. b 3. b | Activity 3B:1. There will be a movie in the park.2. There is a concert on Saturday.3. It's going to be cold.4. It is at 7:00 tomorrow. | Activity 3D: On Sunday, she will eat dinner with her family at 7:00 p.m. She will take a biology test at 10:00 a.m. on Thursday. On Saturday, she is going to go camping at Lake Lorraine. |
| | | LESSON 18 | |

| LESSOIN 18 | | | | |
|---|--|----------------|---|--|
| Conversation: 1. going to, Eve 2. probably, | Activity 2E: 1. He usually watches the fireworks and spends time with his friends. | Activity 4C: 5 | Activity 4D: 1. On the first day of Diwali, we always clean our homes. | |
| spend 3. sounds | 2. No, his friends have other plans this year. | 1 3 | 2. We light the lamps and we pray.3. We share a delicious feast. | |
| 4. plans 5. will | 3. Maybe. He has to see how late he will need to work. | 2 6 | 4. Sometimes we exchange gifts. | |
| Activity 2C 1. b 2. b 3. c 4. a 5. a | Activity 3C Examples: 1. I always watch fireworks on New Year's Eve. 2. I never go out to dinner on Christmas. 3. I always go to church on Easter. 4. I sometimes go dancing on my birthday. 5. Easter week is my favorite holiday. It is very warm here during Easter. We never work | | | |

| 5. Easter week is my favorite holiday. It is very warm here during Easter. We never work |
|--|
| during the week, and we usually go to the beach. My whole family goes. We usually |
| camp on the beach and eat fish and swim. We never eat meat on Friday before Easter. |
| We always go to church on Easter Sunday. |
| I FSSON 19 |

Conversation: 1. take

- 2. leave
- 3. will
- 4. going, mountains
- 5. What, do
- 6. to hike, unwind, scenery
- 7. will have

- **Activity 2C Examples:**
- 1. I'll go to the beach on vacation. I'm going to swim and relax.
- 2. I'm going to a lake on vacation. I'll fish and camp.

Activity 3B:

- 1. I'm going to go by bus to the ruins.
- 2. We will go by train to the mountains.
- 3. I'm traveling by car to California. OR

I am driving to California.

4. They are going by boat to the island.

Activity 4C:

watch fire dancing eat pineapple hike to a waterfall ride in a canoe see a temple buy souvenirs eat pork swim with turtles

LESSON 20

Conversation:

- 1. today
- 2. feel, tired
- 3. sick
- 4. sleep
- 5. should, rest

Conversation E:

1. b 2. a 3. c

Activity 2B:

- 2. No, watching TV is not a healthy habit.
- 3. No, smoking is not a healthy habit.
- 4. Yes, exercising is a healthy habit.
- 5. Yes, eating vegetables is a healthy habit.
- 6. No, eating candy is not a healthy habit.

Activity 3A:

1. a 2. a 3. b 4. b 5. a

Activity 3B:

1. a 2. a 3. b 4. a 5. b 6. b

Activity 3C:

- 1. You should see a specialist.
- 2. You need a doctor's note.
- 3. You should avoid sugar.
- 4. You should use an ointment.
- 5. You need to get a prescription.

Activity 4C:

- 1. c
- 2. b
- 3. a

Activity 4D

Example: I sleep at least eight hours every night. I drink lots of water and eat vegetables every day. I try to eat fruit every morning. Every week I exercise. I also go to the doctor when I am sick.

Conversation:

- 1. feeling today
- 2. headache, back
- 3. sharp pain
- 4. hurt
- 5. box
- 6. muscle, medication
- 7. week

Conversation E:

1. a, b 2. c 3. b

Activity 4A:

1. a 2. b 3. a

Activity 4B:

- 1. Rest for two days.
- 2. Drink more water.
- 3. Don't exercise for a week.
- 4. Drink lots of water and eat fruit.
- 5. Wrap and elevate it.
- 6. Take allergy medicine.

Activity 6B:

1. three

LESSON 21

- 2. energy
- 3. very tired
- 4. to get more sleep, to eat better
- 5. I feel tired. I don't have energy.
- 6. for two weeks
- 7. a virus
- 8. take care of her family

Activity 2A:

[1] [3] [4] |2|

Activity 3A:

- 2. I feel light-headed.
- 3. I have cramps.
- 4. I have heartburn.
- 5. I have an earache.
- 6. I feel weak.
- 7. I have a fever.
- 8. I have very dry eyes.

Activity 5A:

- 1. for five days
- 2. since this morning
- 3. for a week
- 4. for a month
- 5. since yesterday
- 6. for two years
- 7. since last Monday
- 8. for a week
- 9. since January
- 10. for a week and a half

Activity 6C Example:

When I was seven, I became very sick. I was sick for a month. I was nauseous, I had sore muscles, and I was weak. My mom took me to the doctor. I had an infection. The doctor gave me medicine to take.

LESSON 22

Conversation:

- 1. wedding
- 2. married
- 3. When
- 4. will be
- 5. reception
- 6. invitation

Conversation E:

1. c 2. b 3. b

Conversation F:

1. c 2. a 3. b

Activity 2C:

- 1. b 3. c
- 2. a 4. b

Activity 2D:

- 1. b 2. a 3. b
- 4. a 5. a 6. a

Activity 3C:

Event 1: 40th-anniversary celebration

Time: 8:00 Day: Saturday

Details: There will be dancing and a live band. There will be cake, drinks, and snacks.

Event 2: Surprise graduation party

Time: 1:00 Date: June 7th

Details: It will be at the park. There will be pizza and games. Come early because it's a

surprise.

Activity 3D:

- 1. The party will be at 7:00.
- 2. The celebration will be on Saturday.
- 3. There will be dancing.
- 4. There will be a party at my house.

Activity 3E Example:

Would you like to go to the wedding reception with me? It is on Saturday, August 14th, at 7:00 at the church. There will be refreshments and dancing. I can pick you up at 6:30.

Conversation:

1. wedding

- 2. ceremony, looked
- 3. cried
- 4. reception
- 5. before, was able **Activity 3C:**
- 6. ate, danced
- 7. came
- 8. visited
- 9. there were
- 10. was

Activity 3A:

1 3

5 6

1. b

2. c

3. a

4. b

- 1. c 2. b
- 3. a
- 4. c

LESSON 23

Activity 3D Example:

Last month I went to my friend's funeral. She was 84 years old. It was sad. People cried. After the funeral we had lunch. We talked about her while we ate. It was nice to remember her life. She was a good person.

Activity 4B:

- 2 7
- 4 5 6 1
- 3 8

LESSON 24

Conversation:

1. plan to, graduate

- 2. move, I'll
- 3. be doing
- 4. teaching
- 5. opportunity, stay, for
- 6. professor, if, then
- 7. job, take it
- 8. We'll see

Activity 2A: **Activity 2D Examples:**

- 1. When I graduate from college, I hope to get a good job.
- 2. When I get married, I hope to travel with my spouse.
- 3. When I get a good job, I plan to buy a house.
- 4. When I finish studying English, I plan to go to college.

LESSON 25

Activity 1A:

- 1. b
- 2. a
- 3. c
- 4. c
- 5. b

Activity 1D Example:

Hi! I'm tired because I spent all night thinking about the new job. I'm also nervous because I have to learn so much today. I am excited too! I'm excited because this is the perfect job. I feel lucky to have it.

Activity 2C Examples:

Answer One: Hi, Mom. My life here is very busy. I usually get up at 6:30. Sometimes I eat breakfast. I always go to work at 8:00. I finish work at 4:00. Sometimes I exercise after work. I usually cook dinner and eat at home. I go to English class on Wednesdays.

Answer Two: Last weekend on Saturday, I went shopping and cleaned my apartment. In the afternoon I took a nap. In the evening I went dancing with some friends. On Sunday I went to church. I had dinner with church friends after church.

Activity 3A:

Activity 3C Examples:

- 1. I prefer an electric scooter. It is faster than a bike. It is also more high-tech. It is small, so I can take it everywhere. It is more expensive than a bike, but it is also more modern.
- 2. I prefer the briefcase. It is dressier and more modern. It is compact. It is more expensive, but it looks better. It can carry everything I need for work.

Activity 4A:

- 1. b
- 2. a, c, d
- 3. a, c

Activity 5B Example:

I am studying English so that I can take international phone calls at work. This course has helped me feel more confident in English. I learned to talk more to people in English. I can ask and answer questions now. My goal is to be comfortable talking on the phone in English.

I will talk to my classmates on the phone after this class is over.



